



Press * Radio * TV Guide NATIONAL FOOTBALL LEAGUE

THE DALLAS COWBOYS FOOTBALL CLUB

Club Offices

4425 North Central Expressway

Dallas 5, Texas

Phone LAkeside 6-0111

Home Field — Cotton Bowl (Capacity 75,504)

Colors — Royal Blue and White

FOR YOUR INFORMATION

The enclosed information has been compiled to provide background data on the Dallas Cowboys Football Club, now in its second year in the 42-year-old National Football League.

The Cowboys are anxious to serve all recognized news media—press, radio and television. For photographs and additional information, please write, telephone or wire:

LARRY KARL
Director, Public Relations
Office Phone LAkeside 6-0111
Home Phone TAylor 7-0491

CONTENTS

Club Directory I 1961 Schedule and Itinerary 2	Playoff, All-Star, Pro Bowl Scores	52
Coaching Staff3-5	Cowboys Honor Roll	
1961 Outlook	Honor Roll by Colleges	
The '61 Cowboys	'60 NFL Leaders 54	
New Faces in 1961	They Cover the Cowboys	56
Pronunciation Guide 16	Radio-TV Network	
Alphabetical Roster	The Last Time	
Position Roster	Cowboys Fan Clubs	58
Numerical Roster 18-19	Ticket Information	58
Cowboys Opponents 20-33	Halftime Activities	.59
Western Conference 34-35	'61 Pre-Season	-61
The '60 Season	'60 All-Pro	62
'60 Cowboy Statistics	Cowboys' Honors	
Cowboys Records 42-47	1960 NFL Standings	
NFL Leaders by Years48-51	'61 NFL Weekly Schedule	



Bedford S. Wynne

Texas E. Schramm

Clint W. Murchison, Jr.

DALLAS COWBOYS CLUB DIRECTORY

CLINT W. MURCHISON, JR.	President
TEXAS E. SCHRAMM	Vice-President & General Manager
BEDFORD S. WYNNE	
JIMMIE PARKER	Business Manager
LARRY KARL	Public Relations Director
Bill Morgan	Public Relations Assistant
KAY LANG DUNNE	Ticket Manager
GIL BRANDT	Player Scouting Director
Tom Landry	Head Coach
Babe Dimancheff	Backfield Coach
Tom Dahms	Defensive Line Coach
Brad Ecklund	Offensive Line Coach
CLINT HOUY	Trainer
Jack Eskridge	Equipment Manager

BOARD OF DIRECTORS

Sen. Clinton P. Anderson Amon Carter, Jr. Leo F. Corrigan, Jr. Gov. J. Howard Edmondson W. R. Hawn James J. Ling Paul Middleton Clint W. Murchison, Jr. Texas E. Schramm Field Scovell Max Thomas Robert F. Thompson Bedford S. Wynne T. L. Wynne, Jr.

Cowboys Headquarters on Road

And Publicity Director's Itinerary

- Sept. 29-Oct. 1—Browns game, at Sheraton Hotel, Cleveland.
 Publicity director arrives Sept. 26.
- Oct. 6-8—Vikings game, at Radisson Hotel, Minneapolis.
 Publicity director arrives Oct. 3.
- Oct. 27-29—Giants game, at Manhattan Hotel, New York.
 Publicity director arrives Oct. 24.
- Nov. 10-12—Steelers game, at Carlton House Hotel, Pittsburgh.
 Publicity director arrives Nov. 7.
- Nov. 24-26—Eagles game, at Warwick Hotel, Philadelphia. Publicity director arrives Nov. 21.
- Dec. 8-10—Cardinals game, at Bel Air Motor Hotel, St. Louis.
 Publicity director arrives Dec. 5.
- Dec. 15-17—Redskins game, at Dupont Plaza Hotel, Washington.
 Publicity director arrives Dec. 12.

On all road games throughout the season, the Cowboys will fly to game site on Friday, work out on opponent's field Saturday and return to Dallas by plane Sunday night after the game.

Dallas Cowboys 1961 Schedule

(All times local time)

- SUNDAY, SEPT.17—Pittsburgh Steelers at Dallas, 1:35 p.m.
- SUNDAY, SEPT 24-Minnesota Vikings at Dallas, 1:35 p.m.
- SUNDAY, OCT. I-Cleveland Browns at Cleveland, 2:05 p.m.
- SUNDAY, OCT. 8-Minnesota Vikings at St. Paul-Minneapolis, 1:35 p.m.
- SUNDAY, OCT. 15-New York Giants at Dallas, 1:35 p.m.
- SUNDAY, OCT. 22-Philadelphia Eagles at Dallas, 1:35 p.m.
- SUNDAY, OCT. 29-New York Giants at New York, 2:05 p.m.
- SUNDAY, NOV. 5-St. Louis Cardinals at Dallas, 1:35 p.m.
- SUNDAY, NOV. 12-Pittsburgh Steelers at Pittsburgh, 2:05 p.m.
- SUNDAY, NOV. 19-Washington Redskins at Dallas, 1:35 p.m.
- SUNDAY, NOV. 26-Philadelphia Eagles at Philadelphia, 1:05 p.m.
- SUNDAY, DEC. 3—Cleveland Browns at Dallas, 1:35 p.m.
- SUNDAY, DEC. 10-St. Louis Cardinals at St. Louis, 1:05 p.m.
- SUNDAY, DEC. 17-Washington Redskins at Washington, 2:05 p.m.

THE COACHES



Tom Landry Babe Dimancheff Brad Ecklund Tom Dahms

TOM LANDRY — Head Coach

A native of Texas and a National Football League player and coach of long standing, Tom Landry was a natural choice to coach Dallas' entry in the strongest league in the history of football.

Among Landry's major accomplishments in the Cowboys' first season was a 31-31 tie with his old team, the New York Giants. The Cowboys also held the world champion Philadelphia Eagles to a 27-25 victory, their narrowest winning margin of the entire season.

Born 37 years ago in Mission, Texas, Landry entered the University of Texas in the fall of 1942. His first tenure there was shortlived, however, as he left after one semester to enter the Army Air Corps. He flew 30 combat missions as a B-17 pilot with the Eighth Air Force.

After his discharge in November of 1945, Landry returned to the University of Texas and played football three years. He was a mainstay on the Longhorn team that whipped Alabama in the 1948 Sugar

Bowl, 27-7, and Georgia in the 1949 Orange Bowl, 41-28. Landry met his wife, Alicia, at Texas and they were married in January 1949, four months before he received a bachelor of business administration degree. They have three children — Tom, Jr., age 11; Kitty, 8; and Lisa, 3.

In 1949 Landry joined the old New York Yankees of the All-America Conference as offensive and defensive halfback. When the two leagues merged, he began a 10-year association with the New York Giants. He was an active player from 1950 through '53 and a player-coach in 1954 and '55. In 1956 he became full-time defensive coach and the Giants won the world championship. In the years Landry was their defensive coach, the Giants fashioned a 33-14-1 record in league play.

The Landrys have been Dallas residents since 1957.

BORIS (BABE) DIMANCHEFF — Backfield Coach

Babe Dimancheff is well into his second decade of National Football League duty. He played for seven years and has coached for four.

A native of Indianapolis, Indiana, and a graduate of Purdue, Babe, now 39, began his professional playing career in 1945 as a halfback with the Boston Yanks. He was with the Chicago Cardinals from 1947 through 1950 and was a regular on their championship team of 1947 and '48. He closed out his playing career with the Chicago Bears in 1952.

In 1951 Dimancheff became backfield coach at Butler University, which he had attended before military service in World War II interrupted his college work. He went on to Purdue University in 1953. He coached football at Hamtramck, Michigan, in 1954-56, before joining

the Pittsburgh Steelers coaching staff in 1957.

At Purdue, Babe was captain of the 1944 team and was chosen All-America, All-Big Ten, All-Midwest, Most Valuable Player at Purdue and Most Valuable Player in the Big Nine Conference.

He graduated from Purdue in 1945 with a bachelor of science degree and is married to the former Hilda Hine, also a native of Indianapolis.

TOM DAHMS — Defensive Line Coach

Tom Dahms, 34, an All-America tackle at San Diego State Col-

lege is a veteran of seven years as a player in the NFL.

His early playing and coaching was primarily on the West Coast. He was born in San Diego, attended high school and college there and was line coach at the San Diego Naval Training Center.
When Tom broke into pro football in 1951, it was just up the

Pacific Coast a few miles with the Los Angeles Rams. He also played

with the Chicago Cardinals and the San Francisco 49ers.

Dahms returned to San Diego after his pro playing days to become athletic director of San Diego Junior High. After one year on that job he took over as line coach at the University of Virginia for one season before joining the Cowboys last year.

BRAD ECKLUND — Offensive Line Coach

A native of Los Angeles, Brad Ecklund came to the Cowboys last

year from a line-coaching post at the University of Oregon.

Ecklund, 39, lived in Portland and Milwaukee, Oregon, and attended the University of Oregon one year before entering the Marine Corps

in 1941 and serving until 1945.

He played at Oregon from 1946 through 1948, during which time he played in the Cotton Bowl. After finishing college, Brad joined the New York Yankees of the All-America Conference and remained with them the two years they were in the NFL. He was all-pro center in 1950 and 1951 and got his first taste of pro football in Dallas when the club moved to Texas for the 1952 season.

After his playing career ended, Ecklund began coaching in Ore-

gon high schools. His Gresham teams were in the state finals two of his three years there and were league champions all three years. Then he went to Roseberg High School for one year where his team was runner-up to the league champs. For the two years before joining the Cowboys in 1960, he coached at the University of Oregon.

CLINT HOUY - Trainer

A native of Fredericksburg, Texas, Clint Houy has an extensive background as an athletic trainer despite being only 27 years old.

"Pee Wee" Houy started as a student assistant at the University of Texas, where he received his bachelor of science degree in 1955.

His first job was at the Air Force Academy when it opened for the first time in 1955. He fulfilled his military obligation while serving as athletic trainer there and was with the Air Force team that played a scoreless tie with TCU in the 1959 Cotton Bowl game.

With the Ottawa Rough Riders in the Canadian professional league in 1959, Houy returned to his native state to become the Cow-

boys trainer in 1960.

JACK ESKRIDGE — Equipment Manager

A basketball player who holds one Kansas University scoring record that even Wilt Chamberlain never bettered, Jack Eskridge has been in most every phase of athletics since graduating from high

school in Independence, Mo.

The 39-year-old Kansas City, Kan., native played pro basketball for two seasons (1949-50) with the Chicago Stags and Indianapolis Jets of the NBA after playing at Kansas in 1946-47-48. He also coached five years in Iowa and Kansas high schools and five years at Kansas University.

Chamberlain, the Jayhawks' great scorer while Eskridge was an assistant there, never bettered Eskridge's record of 30 points in one

half.

"But he came awfully close the night he had 57 in one game," Eskridge recalled. "He had 29 one half and 28 the other."

GIL BRANDT — Player Scouting Director

A native of Milwaukee, Gil Brandt is another 27-year-old who has managed to crowd a maximum of experience into a few years.

This is his seventh season of professional football talent hunting, his fourth year at it on a full-time basis.

After his graduation from the University of Wisconsin in 1954, Gil scouted on a part-time basis for the Los Angeles Rams from 1955 through '57.

In 1958 he became a full-time scout for the San Francisco 49ers and remained with them until joining the Cowboys staff in the winter of 1960.

A Look at the 1961 Season

By TOM LANDRY

Head Coach, Dallas Cowboys

The Eastern Conference should produce one of the most exciting and evenly-matched races in the 42-year history of the National Football League.

After analyzing last season with other members of the Cowboys coaching staff, I feel that the Cowboys came very close to winning several games last season. A bit more experience in one spot, a bit deeper in personnel in another and we could have turned half a dozen defeats into victories.

Time was our big enemy last season. We've had time to jell now and we've received some outstanding help in off-season trades and through participating in the player draft last winter for the first time.

Of course, the other Eastern Conference teams haven't been standing pat over the winter. The Philadelphia Eagles are the world champions and they're still the team to beat; Cleveland has the best running attack in the league and its No. I passer in Milt Plum; St. Louis is a big favorite with a lot of folks because of its devastating running game; the Washington Redskins expect great things from a number of rookies this season and expect continued improvement from Quarterback Ralph Guglielmi; the New York Giants have been top contenders for four years and there's no reason to expect them to slow down now; and Pittsburgh, which beat both Cleveland and Philadelphia last season, will be tough as long as Bobby Layne and Tom Tracy are around.


And now for the Cowboys.

We can't help but be improved in many ways. Our running will be improved with the availability of such players as Don Perkins and Amos Marsh. Our passing was good in 1960 and should be even better now that Eddie LeBaron has had time to familiarize himself with his receivers and our system and now that Don Meredith has progressed to the point where he may be able to practically split time with Eddie.

Our defense showed a lot of promise in late season last year and it should be much better this year with that added experience, plus the fact that such outstanding prospects as Dick Moegle and Bob Lilly will be in our defensive unit. Linebacking appears to be especially promising with Jerry Tubbs back from his finest season in 1960, and with Chuck Howley joining us from the Bears.

Like most others, I expect the Eagles, the Browns and the Cardinals to be as tough as any team in either conference. But I think you can expect any of the other Eastern Conference teams to be equally as tough on any given day — and that includes the Cowboys.

(For comments from the men who coach the Cowboys' 1961 opponents, see pages 20 through 32.)



Gene Babb

Linebacker

Austin College

Height: 6-3 Weight: 216 Age: 27 Fourth Year
Obtained by the Cowboys from the San Francisco 49ers . . . a Golden
Gloves haves in college he has been used both as a support and pass re-

Gloves boxer in college, he has been used both as a runner and pass receiver by the Cowboys . . . moved to linebacker during pre-season training this year . . . During the 1960 season Babb carried the ball 39 times for 115 yards rushing and caught 13 passes for another 140 yards . . . Babb also appeared in the Cowboys statistics with a 15.3 average on 3 kickoff returns . . . An accomplished commercial artist, Babb also holds a teaching certificate . . .

Bob Bercich Defensive Safety
Height: 6-1 Weight: 198 Age: 25

Michigan State Second Year

A member of the Cowboys' promising young defensive secondary in 1960... came to Cowboys from the New York Giants, where he impressed coaches with his liking for defensive football... intercepted two passes last season, was credited with breaking up 11 more, had 19 unassisted tackles and was in on 27 more... now makes his home in Dallas...

Dick Bielski Offensive End & Kickoffs Maryland
Height: 6-1 Weight: 228 Age: 27 Eighth Year

Formerly with Philadelphia, he holds Eagles club record of two 50-yard field goals . . . as a Cowboy, he figured in an all-time National Football League record last season by receiving a 2-inch touchdown pass from Eddie LeBaron, shortest TD pass in NFL history . . . caught four passes for 38 yards while being used primarily as the "short man" in Cowboys' pass patterns . . . makes his off-season home in Maple Shades, N. J. . .

Don Bishop Defensive Halfback City College of LA
Height: 6-1 Weight: 208 Age: 25 Third Year
One of Cowboys' busiest secondary defenders last year, he claimed 32
unassisted tackles, 39 assists, broke up 13 passes and returned three interceptions 13 yards . . . the Los Angeles native played with Chicago Bears
in 1959 . . .

Nate Borden

Height: 6-1

Weight: 234

Age: 28

Seventh Year

Durable 6-year veteran of the NFL, popular Nate had 14 unassisted tackles
and 34 assists last season . . . played first five years of pro football with

Green Bay before joining Cowboys in 1960 . . . as a tackle and end at
Indiana, he played in 36 straight games . . . a native of Jersey City, N.J.,
where he was all-state fullback and tackle, he makes his off-season home
in Cincinnati, Ohio . . .

Tom Braatz

Linebacker

Marquette

Height: 6-2

Weight: 213

Age: 27

Sixth Year

This well-traveled NFL veteran had II unassisted tackles in 1960, 38 assists and intercepted one pass... came to the Cowboys from the Washington Redskins, has also been with the Los Angeles Rams and Green Bay Packers... switched from end to linebacker as a rookie at Green Bay ... lives in Milwaukee during off-season...

Byron Bradfute Offensive Tackle Mississippi Southern
Height: 6-3 Weight: 243 Age: 24 Second Year
A native of Beeville, Texas, big Brad parlayed his tremendous physical strength into a job as starting right tackle . . . he played his college ball at Mississippi Southern after transferring from Abilene Christian College

... entered the Air Force last spring for six months' active training ...

Frank Clarke Wingback Colorado
Height: 6-1 Weight: 210 Age: 27 Fifth Year
Had amazing record as long receiver for Cowboys last year, catching only
nine passes but scoring on three of them and averaging 32.2 yards gained
per catch... caught touchdown passes of 75, 76 and 32 yards... drafted
sixth in 1956, playing three seasons at Cleveland before joining Cowboys

... competed in football, basketball and track in college ... makes his off-season home in Cleveland ... In pre-season action this year began catching short passes extremely well ...

Mike Connelly Offensive Center Utah State
Height: 6-3 Weight: 238 Age: 25 Second Year

Switched positions after playing guard for Cowboys in rookie season of 1960 . . . came to Cowboys from Los Angeles Rams after pre-season schedule was completed . . . lives in Pasadena, Calif., during the off-season . . . Landry forecasts Connelly will become a standout center in the NFL . . .

Andy Cvercko Offensive Guard Northwestern

Height: 6-0 Weight: 235 Age: 23 Third Year

Came to Cowboys less than two weeks before NFL opener in trade with

Green Bay Packers . . . fifth draft choice in 1958, he was injured before

opener in rookie season and didn't play until 1959 . . . three-year starter at

Northwestern, "Jiggs" maintained B average in electrical engineering . . .

lives in Campbell, Ohio . . .

Arnold (Sonny) Davis

Height: 6-2

Weight: 219

Age: 22

First Year

A strong blocker and outstanding pass receiver, he was a two-year All-Southwast Conference performer for Coach John Bridgers at Baylor . . . a graduate of Ray High School in Corpus Christi, he now lives in Jourdanton, Texas and will be 23 years old on Sept. 25 . . . capped off college career

Texas and will be 23 years old on Sept. 25 . . . capped off college career with outstanding performances in 1960 Gator Bowl and 1961 Senior Bowl . . . Cowboys' fourth draft choice . . . moved to linebacker in training camp this year.

lowa State Jim Doran Offensive End Weight: 210 Eleventh Year Height: 6-2 Age: 33 One of the most remarkable players in the NFL, this veteran led Cowboys receivers last year with 31 receptions for 554 yards and three TD's . . . great hands enable him to make some of the best catches in the NFL ... was Dallas' representative in the Pro Bowl game last winter ... has caught 149 passes in last five seasons . . . deceptive speed plus know-how makes him one of the most consistent receivers in the league . . . didn't play football until his sophomore year at lowa State, but established NCAA record by gaining 203 yards on eight catches against Oklahoma as a junior in 1949 . . . earning early honors in NFL as a tenacious defensive end, he was voted most valuable player by teammates in Lions'

Merrill Douglas Fullback Utah
Height: 6-0 Weight: 204 Age: 25 Fourth Year
One of last players obtained by Cowboys before start of 1961 season.
Douglas understudied Rick Casares three years with Chicago Bears . . .

championship year of 1952 . . . lives in Paton, lowa . . .

adaptable, shifty runner, he has also played halfback for Bears . . . Bears' sixth draft choice in 1958 . . . lives in Salt Lake City . . .

Mike Dowdle

Height: 6-3

Weight: 230

Age: 23

Second Year

Former University of Texas standout from San Angelo . . . used primarily on the kickoff-return team last year, running back two for 22 yards . . . moved to linebacker post in camp this year . . . in first pre-season start this year, he turned in fine job as middle linebacker in win over Colts . . . in that game he showed good pass rushing ability, plus excellent pursuit . . .

L. G. Dupre

Offensive Halfback

Height: 5-11

Weight: 185

Age: 28

Seventh Year

Came to the Cowboys from the Baltimore Colts . . . the hard-running back
from Texas City High School carried 104 times for 362 yards to lead all
Cowboy players in rushing . . he also caught 21 passes for 216 yards
and 2 touchdowns . . joined the Colts on the third round of the 1954
draft . . . he had attracted attention at Baylor by rushing 593 yards for a
school record in 1953 . . originally from New Orleans, a steady performer who rarely fails to pick up that vital first down yardage, even if
it means hurtling a pile of enemy linemen . . . now makes Dallas his home . . .

Mike Falls

Offensive Guard

Height: 6-1

Weight: 248

Age: 27

Second Year

The former resident of Bemidji, Minnesota, came to the Cowboys week of the 1960 opening game on waivers from Green Bay Packers . . . was expected to fill in as reserve guard but by mid-season had won starting job at right guard . . . decided to make Dallas his home, worked in Cowboys promotional programs this spring and cemented his claim to being a new citizen of Texas by marrying a Tyler girl last May . . .

Tom Franckhauser Defensive Halfback Purdue Weight: 193 Age: 24 Height: 6-0 Third Year Considered one of the finest young prospects in the NFL, this ex-Purdue cocaptain is a happy combination of speed, receiving ability, competitive spirit and versatility . . . intercepted three passes in 1960, was credited with 23 unassisted tackles, 22 assists and with breaking up 13 passes . . . returned 25 kickoffs an average of 19.8 yards and three punts a total of 28 yards . . . entered the 1960 season as the most experienced member of Cowbovs defensive secondary which was made up entirely of rookies and second-year men . . . as a rookie with the Rams in 1959, he intercepted three of the seven passes intercepted by the club . . . was an end at Purdue and voted the squad's most valuable player . . .

Ken Frost
Defensive Tackle
Tennessee
Height: 6-4
Weight: 245
NCAA's five-year rule made him ineligible for 1961 season at Tennessee
. . . held out of competition as a sophomore, he ran into classroom diffi-

culties last spring and became ineligible for final collegiate season . . . very strong, he does a fine job of holding his area . . . Coach Tom Landry rates him comparable to Robert Lilly in Lilly's final collegiate season . . . Tennessee teammates voted him outstanding lineman in '60 . . . lives in Franklin, Tenn. . . .

Bob Fry Offensive Tackle Kentucky
Height: 6-4 Weight: 230 Age: 30 Seventh Year
Has the unusual record of being a starter in all six previous years in the
NFL, although he has been one of the lightest offensive tackles in the
league . . . came to Cowboys from Los Angeles Rams, for whom he had
played since 1953 except for two years in service . . . speed, mobility
and great blocking techniques make up for what he lacks in size, as he
often gives away up to 25 pounds to opponents . . . a resident of Cincinnati, Ohio, he was a third-round draft choice by Rams in 1953 . . .

Charlie Granger Offensive Tackle Southern University
Height: 6-2
Weight: 240
Age: 23
First Year
Lake Charles, La., native, he impressed Cowboys coaches with his strength

and maneuverability . . . was All-Southwestern Conference in both football and track in 1958 and '59 and won Senior Award as school's outstanding athlete . . . now lives in Port Allen, La. . . .

athlete . . . now lives in Port Allen, La. . . .

Allen Green Kicker Mississippi
Height: 6-2 Weight: 216 Age: 22 First Year

Gained national fame last season by kicking the controversial field goal that beat Arkansas in the final seconds, 10-7... also proved himself a pressure kicker by booting longest field goal of his college career (41 yards) in final seconds to give Rebs a 6-6 tie with LSU... also did some punting for Cowboys in pre-season... lives in Hanceville, Ala...

Glynn Gregory Offensive End SMU
Height: 6-2 Weight: 200 Age: 22 First Year

A favorite with Texas football fans since leading Abilene High School to three straight state championships (1954-56)...leading pass receiver in Southwest Conference in 1959 as batterymate of Don Meredith...injured a large part of the '60 season at SMU...highly regarded as a pro baseball prospect, he was offered bonus to sign after completing high school...played in East-West game, Hula Bowl and College All-Star game in 1961...All-SWC performer in both football and baseball...born in Paris, Texas. now calls Dallas his home...

Bob Grottkau Offensive Guard Oregon
Height: 6-4 Weight: 230 Age: 24 Third Year
Joined Cowboys in trade with Detroit Lions late in August . . . Lions' fourth-

Joined Cowboys in trade with Detroit Lions late in August . . . Lions' fourth-round draft choice in 1959 after gaining All-Pacific Coast honors in college and playing in Shrine and College All-Star games . . . lives in Oakland, Calif . . .

Jimmy Harris Defensive Halfback

Height: 6-1 Weight: 175 Age: 26 Fifth Year

Oklahoma

Remarkable record as quarterback in high school and college ... quarterbacked Terrell, Texas, High School to state championship in 1953 ... never played on a losing team at Oklahoma, quarterbacking Sconers to two national championships ... broke into pro ball as defensive back with the Eagles and went to Rams in trade involving Norman Van Brocklin ... returned to Oklahoma as coach in 1959 season before Cowboys traded with Rams for him...signed with rival Dallas team in AFL in 1960 and sat out part of season in court dispute over contract ... court ruled in favor of Cowboys this year and Harris adds experience to young secondary ...

Don Healy Defensive Tackle Maryland
Height: 6-3 Weight: 258 Age: 25 Fourth Year

Top line star for College All-Stars against Detroit Lions in 1958 game . . . a member of East team in Shrine game and Senior Bowl, was rated fastest Maryland tackle to enter pro football in recent years . . . originally Cleveland's No. 3 choice, he was traded to the Chicago Bears in 1958 . . . improved steadily through his rookie season, particularly in in-line blocking, pulling, trapping and open field work . . . the Rome, N. Y., native came to the Cowboys from the Chicago Bears and was considered one of brightest defensive linemen with Cowboys last season . . .

Bill Herchman Defensive Tackle Texas Tech
Height: 6-1 Weight: 249 Age: 28 Sixth Year
A native of Lubbock, he now makes his home in Dallas after being obtained
by Cowboys last year from 49ers... before going to San Francisco, he did
all his football playing in his home town—at Lubbock High and Toyas

all his football playing in his home town—at Lubbock High and Texas Tech... made 13 tackles, assisted in 38 more and recovered one opponent's fumble for Cowboys in 1960...

John Houser Center Redlands

Height: 6-4 Weight: 245 Age: 26 Fourth Year Played end and fullback at Redlands University and guard and center during the 1958 and '59 seasons with the Los Angeles Rams...came to the Gowboys in player pool last year and has played in every league game his teams have played for last two seasons... moved from center to guard

in camp this year . . . now lives in Van Nuys, Calif. . . .

America honorable mention . . . had outstanding performances in North-South Shrine game in 1955 and Senior Bowl game in 1956 . . . will be 27 in November . . . moved to fullback this year . . . native of Nashville, the senior back his senior to the senior to the

now_makes his year-around home in Dallas . . .

Chuck Howley Linebacker West Virginia
Height: 6-3 Weight: 225 Age: 25 Third Year

Acquired this spring in trade with Chicago Bears after being sidelined by injuries last season . . . this former Southern Conference athlete of the year is expected to join Jerry Tubbs and Jack Patera to give the Cowboys one of

the NFL's outstanding linebacking contingents . . . played in Shrine Bowl, Senior Bowl and College All-Star games after completing collegiate career . . . a native of Wheeling, W. Va., he still lives there . . .

Billy Howton

Wingback

Rice

Height: 6-2 Weight: 193 Age: 31 Ninth Year Second leading pass receiver in NFL history, he signed a three-year contract with Cowboys last winter . . . previously with the Green Bay Packers and Cleveland Browns, he was an All-America end at Rice in 1952 . . . has caught 365 passes for 6,454 yards and 48 touchdowns in NFL, including 23 catches for 363 yards and four TD's last fall after joining Cowboys late in pre-season . . . ranks second among all-time NFL receivers for reception yardage . . .

Eddie LeBaron Quarterback College of the Pacific
Height: 5-7 Weight: 164 Age: 31 Ninth Year

The most honored player of all time, with eight years experience as a quarterback in the National Football League (seven years with the Washington Redskins and one season with the Dallas Cowboys)... the three-time unanimous little All-America selection was the NFL's top passer in 1958 when he completed 79 out of 149 passes for 1,365 yards and 11 touchdowns... eight-year career passing record shows 649 completions in 1 329 attempts for 8,901 yards and 70 touchdowns... often accalimed greatest ball handler in T-formation history, he is rated as one of the best play callers of all time... now practices law in Dallas...

Robert Lilly

Defensive End

TCU

Height: 6-4

Weight: 249

Age: 22

First Year

Cowboys' No. 1 draft choice . . . consensus All-America tackle at TCU in 1960 . . . called by TCU Coach Abe Martin the best tackle he's ever coached . . . exceptionally strong and agile, he's expected to be one of the NFL's brightest rookies in 1961 . . . along with Glenn Gregory, Lilly represented Cowboys in recent College All-Star Game playing defensive end . . . He is equipped with great ability to pursue . . . lives in Throckmorton, Texas . . .

Warren Livingston Defensive Halfback Arizona
Height: 5-10 Weight: 180 Age: 23 First Year

Played in 1961 All-America Bowl after completing eligibility at Arizona . . . a native of Oklahoma, he won several scholastic honors while studying engineering in college . . . good reaction marked him as defensive halfback prospect . . . lives in Mesa, Ariz . . .

Amos Marsh Fullback Oregon State
Height: 6-1 Weight: 210 Age: 22 First Year

A real find in Cowboys' rookie camp . . . reported as end but soon won great respect as hard-running fullback . . . happy combination of speed and power, he was Northwest sprint champion in both 100 and 220 last spring

with a 9.5-second century to his credit . . . attracts nicknames ("Moose" and "Forward") as easily as he attracted attention in rookie camp . . . born in Williams, Arizona, he now lives in Grass Valley, California . . .

Bob McCreary Offensive Tackle Wake Forest

Height: 6-5 Weight: 256 Age: 22 First Year Joined Cowboys week before season opener ... was 49ers fifth draft choice in '61 ... possesses good speed and agility despite size ... at Hudson high school in North Carolina, he starred in basketball and was all-state footballer ... lives in Lenoir, N.C ...

Don McIlhenny Fullback SMU

Height: 6-1 Weight: 206 Age: 26 Sixth Year With Green Bay Packers for four seasons after graduating from SMU... Cowboys' No. 2 rusher in 1960 with 321 yards on 96 carries... also caught 15 passes for 120 yards and scored twice... top rushing total in 160 came against champion Eagles with 56 yards on 15 carries... named Southwest Conference "sophomore of the year" in 1953, gaining All-

Don Meredith Quarterback SMU

Age: 23 Weight: 198 Second Year Height: 6-2 Played his prep ball at Mt. Vernon High School, Mt. Vernon, Texas . . . moved on to SMU and became one of the nation's leading collegiate passers . . . his three-year passing record in college shows 241 completions in 395 attempts for 3,130 yards and 25 touchdowns . . . many times gained honor as nation's Back of the Week, and made All-America both as junior and senior . . . copped UPI Back of Week honors four times in 1958 - the only player in the nation to rate that distinction . . . threw 11 TD passes in senior season when he completed a total of 105 out of 181 for 1,226 yards . . . his 1,299 total offense yardage in 1959 ranked him 10th in nation, and his passing that year was 5th in nation . . . His three-year pass completion mark compiled in 1957-58-59 established an NCAA record of 61 per cent . . . passed for the 1960 College All-Stars' only TD against Baltimore Colts . . . saw limited duty during the 1960 season, but Coach Tom Landry says he progressed a great deal - and, Meredith will become one of the great quarterbacks in pro ball . . .

Dick Moegle Defensive Safety Rice
Height: 6-1 Weight: 195 Age: 26 Seventh Year

Will lend valuable experience to Cowboys' young defensive secondary . . . a former Rice All-America from Taylor, Moegle starred in 1954 Cotton Bowl game against Alabama, setting all-time rushing record and figuring in "twelfth man" tackle, where 'Bama fullback Tommy Lewis came off the bench to tackle him on play where he was awarded 95-yard touchdown . . . first draft choice of 49ers in 1955, he was traded to Pittsburgh in 1960 . . . returned eight intercepted passes for 107 yards in 1957 . . . A full year younger than most of his classmates in his school days, he'll be 27 on Sept. 14 . . . operates a motel in Houston in off-season . . .

COWBOYS POSITION ROSTER

Ends—36 Dick Bielski 82 Frank Clarke 83 Jim Doran 21 Glynn Gregory 81 Bill Howton 80 Ola Murchison 86 Dave Sherer Tackles—77 Byron Bradfute 75 Bob Fry 71 Charlie Granger 70 Bob McCreary Guards—62 Andy Cvercko	OFFENSE 64 Bob Grottkau 67 John Houser 60 Bruce Olderman Centers—53 Mike Connelly 67 John Houser Quarterbacks—14 Eddie LeBaron 17 Don Meredith Halfbacks—45 L. G. Dupre 43 Don Perkins Fullbacks—34 Merrill Douglas 31 Amos Marsh 42 Don McIlhenny
Ends—87 Nate Borden 74 Bob Lilly Tackles—78 Don Healy 72 Bill Herchman 79 Ken Frost Linebackers—33 Gene Babb 51 Tom Braatz 88 Sonny Davis 30 Mike Dowdle 61 Allen Green	DEFENSE 54 Chuck Howley 56 Jack Patera 50 Jerry Tubbs Halfbacks—44 Don Bishop Jimmy Harris 41 Warren Livingston 32 Tom Franckhauser 47 Dick Moegle

ALPHABETICAL ROSTER

	<i>7</i> ~1				
No.	Name	Pos.	No.	Name—	Pos.
33	Babb, Gene	LB	64	Grottkau, Bob	G
20	Bercich, Bob	DHB	40	Harris, Jimmy	DHB
36	Bielski, Dick	OE	78	Healy, Don	G
44	Bishop, Don	DHB	72	Herchman, Bill	DT
87	Borden, Nate		67	Houser, John	
51	Braatz, Tom	LB	54	Howley, Chuck	
77	Bradfute, Byron	OT	81	Howton, Bill	
82	Clarke, Frank		14	LeBaron, Eddie	
53	Connelly, Mike		74	Lilly, Bob	
62	Cvercko, Andy		41	Livingston, Warren	DHB
88	Davis, Sonny		31	Marsh, Amos	
83	Doran, Jim	OE	70	McCreary, Bob	
34	Douglas, Merrill	FB	42	McIlhenny, Don	
30	Dowdle, Mike		17	Meredith, Don	
45	Dupre, L. G.		47	Moegle, Dick	S
63	Falls, Mike		80	Murchison, Ola	OE
32	Franckhauser, Tom		60	Olderman, Bruce	G
79	Frost, Ken		56	Patera, Jack	
75	Fry, Bob		43	Perkins, Don	ОНВ
71	Granger, Charlie		86	Sherer, Dave	Punt-OE
61	Green, Allen		50	Tubbs, Jerry	I R
21	Gregory, Glynn	OE	50	rubus, Jerry	

Dallas Cowboys 1961 Roster

Hometown	Dallas, Texas	Dallas, Texas	Dallas, Texas	Dallas, Texas	San Angelo, Texas	Grass Valley, Calif.,	Steubenville, Ohio for Ba	Dallas, Texas	Salt Lake City, Utah Les Just	Maple Shade, N.J.	Dallas, Texas	Mesa, Arizona	Dallas, Texas S. F.	2	Los Angeles, Calif.	Dallas, Texas	Taylor, Texas	Dallas, Texas	Miiwaukee, Wisc.	Pasadena, Calif.
College	C.O.P.	S.M.U.	Michigan State	S.M.U.	Texas	Oregon State	Purdue	Austin College	Utah	Maryland	Oklahoma	Arizona	S.M.U.	New Mexico	City Col. of LA	Baylor	Rice	Oklahoma	Marquette	Utah State
۲.	6	2	7	_	2	_	3	4	+	7	m	_	9	2	3	7	7	2	2	2
Age	3	23	24	22	23	22	24	26	25	27	26	23	26	23	27	28	26	26	27	25
÷	2-7	6-2	1-9	6-2	6-3	1-9	0-9	6-3	6.0	1-9	1-9	2-10	1-9	2-10	1-9	2-1	1-9	6-3	6-2	6-3
W٤.	164	198	199	194	230	208	193	216	204	225	184	181	206	161	208	185	195	220	213	238
MUMPHREY, RODDY Pos.	LeBaron, Eddie QB	Meredith, Don QB	Bercich, Bob DHB	Gregory, GlynnOE	Dowdle, MikeLB	Marsh, Amos FB	32 Franckhauser, Tom 7 DHB	Babb, Gene LB	Douglas, Merrill / FB	36 Bielski, Dick OF	Harris, Jimmy DHB	Livingston, Warren DHB	McIlhenny, Don K FB	Perkins, Don OHB	Bishop, Don DHB	Dupre, L. G. OHB	Moegle, Dick DS	Tubbs, Jerry LB	Braatz, Tom LB	Connelly, Mike OC
Š.	4	11	20	21	30	3.	32	33	34	38	40	4	42	43	44	45	47	20	(S)	23

18

Portland, Oregon 4/27/62	Meadville, Pa.	Hanceville, Ala. fer	Campbell, Ohio	Bemidji, Minn.	Oakland, Calif.	. Van Nuys, Calif.	Lenoir, N.C.	v. Lake Charles, La. ST Lours	Dallas, Texas	Throckmorton, Tex.	Cincinnati, Ohio		Dallas, Texas	Franklin, Tenn.	Stockton, Calif.	Houston, Texas	Cleveland, Ohio	Paton, Iowa	Dallas, Texas	Cincinnati, Ohio	Corpus Christi, Tex.
W. Virginia	Allegheny	Ole Miss	Northwestern	Minnesota	Oregon	Redland Univ.	Wake Forest	Southern Univ.	Texas Tech	T.C.U.	Kentucky	Miss. Southern	Maryland	Tennessee	Pacific U	Rice	Colorado	Iowa State	S.M.U.	Indiana	Baylor
m +	-	+	3	2	3	2	_	_	9		7	7	4	_	-	6	2	=	e	7	-
25	22	22	23	27	23	26	22	23	28	22	30	23	25	22	23	31	27	34	24	28	22
6-3	6-2	6-2	0-9	1-9	6-4	6-4	9-9	6-2	1-9	6-4	6-4	6-3	6-3	6-4	6-3	6-2	1-9	6-2	6-3	1-9	6-2
219	238	216	235	248	230	245	256	238	249	249	230	243	258	246	205	193	210	210	219	234	219
54 Howley, Chuck LB	60 Olderman, Bruce	61 Green, Allen Kick	Cvercko, AndyOG	Falls, Mike OG	Grottkau, Bob OG	Houser, John OG	McCreary, Bob OT	Granger, Charlie N OT	Herchman, Bill DT	Lilly, Bob DE	Fry, Bob OT	Bradfute, Byron OT	Healy, Don DT	Frost, Ken DT	Murchison, Ola OE	Howton, Bill OE	Clarke, Frank OE	Doran, JimOE	Sherer, Dave Punt-OE	Borden, NateDE	88 Davis, A. A. (Sonny) LB

19

D NUTTING

PITTSBURGH STEELERS

Sept. 17th in Dallas

Nov. 12th in Pittsburgh
139 Sixth St.
Pittsburgh 22, Pa.

President — Arthur J. Rooney
Publicity — Ed Kiely
Office Phone EXpress 1-1200
Home Phone EMerson 2-2835
Colors — Black and Gold
Forbes Field
35,000 Cap.



PARKER

LAYNE

1960 Record — Won 5, Lost 6, Tied 1; All-Time Record — Won 120, Lost 181, Tied 13.

Coaching Staff — Buddy Parker (fifth year), Walter Kiesling, Dick Plasman, Thurman McGraw, Art Lewis, Ken Stilley, Jack Butler, Chuck Cherundolo.

Buddy Parker says, "I feel the Browns finished the 1960 season with the best balanced club in the East and I feel the St. Louis Cardinals have great potential, providing Sam Etcheverry has the year everyone expects . . . you look at the personnel of the other five clubs, including the Steelers, and you gulp and you hope for 'a little bit of luck.' Luck is a big factor in the NFL today . . . the league now is a messful of equals. There are enough good players on any team to give you a good battle and beat you every week. And a weak team can blossom into a very strong team in the course of a season. Take Dallas for example. Last year it was generally conceded their road would be rough. It was, but the team still came mighty close to winning six games. I can speak from experience — we just beat them in the final seconds."

	1960 Results		1961 Schedule
35	Dallas	28	(Home games start a
20	Cleveland	28	2:05 p.m.) Sept. 17—Dallas.*
17	New York	19	Sept. 24—New York.
27	St. Louis	14	Oct. 1—L. A.° Oct. 8—Phila.°
27	Washington	27	Oct. 15—Washington
13	Green Bay	19	Oct. 22-Cleveland.
7	Philadelphia	34	Oct. 29—San Fran.
24	New York	27	Nov. 5—Cleveland.* Nov. 12—Dallas.
14	Cleveland	10	Nov. 19-N. Y.*
22	Washington	10	Nov. 26—St. Louis.
27	Philadelphia	21	Dec. 3—Philadelphia Dec. 10—Wash.°
7	St. Louis	38	Dec. 17-St. Louis.*
240	Totals	275	° Away

1960 Team Leaders

Rushing—Tom Tracy, 192 carries, 680 yards, 5 touchdowns; John Henry Johnson, 118 carries, 621 yards, 2 touchdowns.

Passing—Bobby Layne, 209 attempts, 103 completions, 1,814 yards, 12 touchdowns, 11 interceptions.

Receiving—Buddy Dial, 40 receptions, 972 yards, 9 touchdowns; Preston Carpenter, 29 receptions, 495 yards, 2 touchdowns; Jim Orr, 29 receptions, 541 yards, 4 touchdowns.

Scoring—Tom Tracy, 9 touchdowns, 3 field goals, 63 points; Buddy Dial, 9 touchdowns, 54 points.

Pittsburgh Steelers 1961 Roster

Name-	Pos.	Wt.	Ht. Y	ear Pro	College
Beatty, Ed	C	225	6-3	7	Mississippi
Bradshaw, Charles	OT	255	6-6	4	Baylor
Bukich, Rudy	ФВ	205	6-2	7	USC
Butler, Bill	DHB	185	5-10	2	Chattanooga
Burnett, Len	DE	210	6-2	1	Oregon State
Carpenter, Preston	OE	190	6-1	6	Arkansas
Clement, Henry	OE	205	6-3	1	North Carolina
Coronado, Bob	OHB-E	195	6-1	1	COP
Daniel, Bill	DHB	185	5-11	1	Mississippi State
Derby, Dean	DHB	195	6-0	5	Washington
Dial, Buddy		195	6-0	3	Rice
Green, Bobby Joe	Punt	175	5-11	2	Florida
Henry, Mike	LB	215	6-2	3	USC
Hoak, Dick	ОНВ	190	5-11	1	Penn State
James, Dan	OT	245	6-2	3	Ohio State
Johnson, John Henry	FB	215	6-2	7	Arizona St. (Tempe)
Kapele, John	DE	240	6-0	2	Brigham Young
Klein, Dick	OT	255	6-4	3	lowa
Krupa, Joe	DT	225	6-2	6	Purdue
Layne, Bobby	,QB	210	6-2	14	Texas
Lipscomb, Gene	DT	288	6-7	9	No College
Mack, Bill (Red)	OHB	185	5-10	1	Notre Dame
Meilinger, Steve	OE	230	6-2	6	Kentucky
Michaels, Lou	DE	235	6-2	4	Kentucky
Nisby, John	G	230	6-1	5	COP
Nutter, Buzz	C	230	6-2	8	VPI
Pottios, Myron		235	6-1	ı	Notre Dame
Reger, John		230	6-1	7	Pitt
Sample, John	DHB	205	6-1	4	Maryland State
Sandusky, Mike		230	6-1	5	Maryland
Scales, Charley		210	5-11	2	Indiana
Schmitz, Bob	G	230	6-1	l	Montana State
Simpson, Jackie	DHB	195	5-10	4	Florida
	DT	230	6-2	12	Boston College
Stehouwer, Ron		240	6-2	2	Colorado State
Tarasovic, George	LB	245	6-4	9	LSU
Tracy, Tom	OHB	205	5-9	6	Tennessee

MINNESOTA VIKINGS

Sept. 24th in Dallas Oct. 8th in Minnesota

1750 Hennepin Ave. Minneapolis 3, Minn. (Temporary headquarters) President - E. William Bover Publicity — John Thompson Office Phone FEderal 5-7835 Home Phone TUxedo 8-7026 Colors - Purple and White (Gold Trim)

Metropolitan Stadium 40,800 Cap.





VAN BROCKLIN

McELHENNY

Coaching Staff - Norman Van Brocklin (first year), Harry Gilmer, Darrel Brewster, Stan West, Walt Yowarsky.

Norm Van Brocklin says, "We'll build our attack around a pair of hardrunning halfbacks and an experienced quarterback. George Shaw (obtained from the Giants) will be our quarterback. He can throw the ball as well as anybody. All he needs is a little confidence and I think that will come when he knows he's got the job as our No. I quarterback. Hugh McElhenny (from the 49ers) and Tommy Mason (the No. I draft choice from Tulane) are strong, agile runners. And we may have a sleeper in Paul Winslow (from the Packers) . .

"We won't have the offensive ends and fullbacks and we won't have the depth that some other NFL clubs have, but I think our offensive and defensive lines will be surprisingly good and we'll have a better-than-expected

secondary."

(Note — the Vikings have first rights to all players put out on waivers and may turn up with several more key performers as other clubs cut down to the 36-player limit. Unlike the Cowboys in their inaugural season last year, the Vikings were also able to participate in the player draft. They signed their top four choices and 13 of the first 17 eligible to sign this year.)

1961 Schedule Nov. 5-Los Angeles, there. Nov. 12—Baltimore. Nov. 19—Detroit. Nov. 26—San Francisco, there. Dec. 3—Los Angeles.

Dec. 10—Detroit, there. Dec. 17—Chicago, there.

Veterans 1960 Records

Rushing-Hugh McElhenny (49ers) 95 carries, 347 yards; Paul Winslow (Packers), 2 carries, minus 3 yards.

Passing—George Shaw (Giants), 155 attempts, 76 completions, 1,236 yards, II touchdowns, 13 interceptions.

Receiving—Hugh McElhenny (49ers), 14 receptions, 114 yards, 1 touchdown; Dave Middleton (Lions), 5 receptions, 51 yards.

Minnesota Vikings 1961 Roster

Name-	Pos.	Wt.	Ht. Ye	er Pro	College
Alderman, Grady	OG	235	6-3	2	Detroit
Bishop, Bill		250	6-4	10	North Texas State
Caleb, Jamie	FB	210	6-1	2	Grambling
Culpepper, Ed		255	6-1	4	Alabama
Denton, Bob		240	6-4	2	COP
Dickson, Paul		245	6-5	3	Baylor
Gault, Billy		190	6-1	ļ.	Texas Christian
Grecni, Dick		225	6-1	I	Ohio University
Haley, Dick		195	5-10 6-3	2 I	Pittsburgh
Hawkins, Rip Hayes, Raymond		230 235	6-3 6-3	1	North Carolina Central St. (Okla.)
Huth, Gerry		228	6-3 5-11	4	Wake Forest
Johnson, Gene		195	6-0	3	Cincinnati
Joyce, Don		255	6-3	ıĭ	Tulane
Lapham, Bill	C	250	6-3	· ;	lowa
Leo, Jim	l R	215	6-1	2	Cincinnati
Marshall, Jim	OT	220	6-3	2	Ohio State
Mason, Tommy	ОНВ	196	6-1	Ï	Tulane
Mayberry, Doug	FB	255	6-1	1	Utah State
McElhenny, Hugh		198	6-1	10	Washington
Mercer, Mike		220	6-0	i	Ariz. St. (Flagstaff)
Middleton, Dave		190	6-1	7	Auburn
Morris, Jack		190	6-0	4	Oregon
Mostardi, Rich		188	5-11	2	Kent State
Murphy, Fred		210	6-3	2	Georgia Tech
Osborne, Clancy	LB	217	6-3	3	Ariz. St. (Tempe)
Pesonen, Dick	DHB	190	6-0	2	Minnesota (Duluth)
Petersen, Ken	OT-G	235	6-2	1	Utah
Prestel, Jim	DT	250	6-5	2	Idaho
Rabold, Mike	OG	240	6-2	3	Indiana
Reichow, Jerry		220	6-2	6	lowa
Rubke, Karl		239	6-4	5	Southern California
Schnelker, Bob		215	6-4	9	Bowling Green
Selawski, Gene		255	6-4	3	Purdue
Sharockman, Ed		195	6-0	ĭ	Pittsburgh
Shaw, George		185	6-0	7	Oregon
Sherman, Will			6-3	8	St. Mary's (Calif.)
		197		-	Tennessee
Shields, Lebron		250	6-4	2	
Smith, Gordon		200	6-2	1 -	Missouri
Sumner, Charlie		195	6-1	5	William & Mary
Tarkenton, Francis		190	6-1	1	Georgia
Triplett, Mel		215	6-1	7	Toledo
Williams, A. D.		210	6-3	3	COP
Youso, Frank	OT	260	6-4	4	Minnesota

CLEVELAND BROWNS

Oct. 1st in Cleveland Dec. 3rd in Dallas Cleveland Stadium Tower B Cleveland 14. Ohio President - Dave R. Jones Publicity — Harold Squerbrei Office Phone TOwer 1-3400 Home Phone WOodbine 1-0136 Colors - Seal Brown, Orange trim. White with Silver Cleveland Stadium 78,707 Cap.





P. BROWN

J. BROWN

1960 Record - Won 8, Lost 4, Tied 1; All-time Record - Won 152, Lost 43. Tied 6.

Coaching Staff - Paul Brown (16th year), Paul Bixler, Fritz Heisler, Howard Brinker, Ed Ulinski, Richard Evans.

Paul Brown says, "We had a young and growing team last season, with many of our rookies sure to come of age now that they've had a year of experience. With the addition of several outstanding prospects from last year's college teams - boys like Bob Crespino and Johnny Brewer - we're looking to the 1961 season with optimism. We could go into this season with essentially the same offensive and defensive units and be a definite title threat. But we won't be complacent. If some of these rookies come through and take a job away from a veteran, we'll be just that much stronger . . . Tag Anderson (Georgia Tech) and Crespino are top-rated youngsters at offensive and flanking backs. We had four men playing that position at various times last year; there's room for improvement here.'

	1960 Results		1961 Schedule
41	Philadelphia	24	(Home games start
28	Pittsburgh	20	at 2:05 p.m.)
48	Dallas	7	Sept. 17—Phila.°
29	Philadelphia	31	Sept. 24—St. Louis Oct. 1—Dallas.
31	Washington	10	Oct. 8—Washington
13	New York	17	Oct. 15-Green Bay
28	St. Louis	27	Oct. 22-Pitts.°
10	Pittsburgh	14	Oct. 29-St. Louis.
17	St. Louis	17	Nov. 5—Pittsburgh. Nov. 12—Wash.*
27	Washington	16	Nov. 19—Phila.
42	Chicago	0	Nov. 26-N. Y.
48	New York	34	Dec. 3-Dallas.*
°16	Detroit	1.7	Dec. 10-Chicago.°
378		234	Dec. 17—N. Y.*
° Ru	nner-Up Bowl		° Away

1960 Team Leaders

Rushing—Jimmy Brown, 215 carries, 1,257 yards (led league), 9 touchdowns; Bobby Mitchell, III carries, 506 yards, 5 touchdowns.

Passing-Milt Plum, 250 attempts, 151 completions, 2,297 yards, 21 touchdowns, 5 interceptions (led league in comple-

5 interceptions (led league in completion percentage of 60.4, in smallest interception percentage with 2.0 and in average gain with 9.19 yards).

Receiving—Bobby Mitchell, 45 receptions, 612 yards, 6 touchdowns; Gern Nagler, 36 receptions, 616 yards, 3 touchdowns; Ray Renfro, 24 receptions, 378 yards, 4 touchdowns.

Scoring—Sam Baker, 12 FG, 44 extra points. 80 points: Bobby Mitchell, 12 touchdowns, 72 points: Jimmy Brown 11

touchdowns, 72 points; Jimmy Brown, 11 touchdowns, 66 points.

Cleveland Browns 1961 Roster

Name—	Pos.	Wt.	Ht. Year	Pro College
Baker, Sam	FB	217	6-2 7	Oregon State
Brewer, John	DE	235	6-4 1	Mississippi
Brown, Jim	FB	228	6-3 5	Syracuse
Clarke, Leon	OE	234	6-4 5	USC
Costello, Vince	LB	225	6-0 5	Ohio University
Crespino, Bob	ОНВ	215	6-4 i	Mississippi
Dawson, Len	ФВ	195	6-1 5	Purdue
Ferguson, Charles	OE	225	6-5 1	Tennessee State U.
Fichtner, Ross	DHB	185	6-0 2	Purdue
Fiss, Galen	LB	227	6-1 6	Kansas
Fleming, Don	DHB	185	6-0 2	Florida
Franklin, Bob	DHB	180	5-11 2	Mississippi
Gain, Bob	DT	260	6-3 9	Kentucky
Groza, Lou	OT-Kick	260	6-3 10	Ohio State
Houston, Jim		230	6-2 2	Ohio State
Kreitling, Rich	OE	208	6-2 3	Illinois
Lloyd, Dave	LB	248	6-3 3	Georgia
McCormack, Mike	OT	247	6-4 9	Kansas
Michaels, Walt	LB	237	6-0 10	Washington & Lee
Mitchell, Bob	ОНВ	188	6-0 4	Illinois
Morrow, John	C	240	6-3 5	Michigan
Nagler, Gern	OE	190	6-2 9	Santa Clara
Nutting, Ed	OT	260	6-4 i	Georgia Tech
Parrish, Bernie	DHB	195	5-11 3	Florida
Peters, Floyd	DT	250	6-4 3	San Francisco State
Plum, Milt	ФВ	205	6-2 5	Penn State
Powell, Preston	FB	225	6-2 i	Grambling
Putnam, Duane	G	231	6-0 9	COP
Renfro, Ray	ОНВ	192	6-1 10	North Texas State
Schafrath, Dick		245	6-3 3	Ohio State
Shofner, Jim	DHB	190	6-0 4	TCU
Smith, Jim Ray	G	245	6-3 6	Baylor
Stephens, Larry	DT	248	6-4 2	Texas
Watkins, Tom	ОНВ	195	6-0 i	lowa State
Wiggin, Paul	DE	240	6-3 5	Stanford
Wooten, John	G	248	6-2 3	Colorado

NEW YORK GIANTS

Oct. 15th in Dallas Oct. 29th in New York

Coliseum Tower
10 Columbus Circle
New York 19, N.Y.
President — John V. Mara
Publicity — Don Smith
Office Phone JUdson 2-7272
Home Phone FLushing 8-3333
Colors — Red, White and Blue

Yankee Stadium 67,000 Cap.





SHERMAN

ROTE

1960 Record — Won 6, Lost 4, Tied 2; All-Time Record — Won 249, Lost 148, Tied 25.

Coaching Staff — Al Sherman (first year), Harland Svare, Ed Kolman, Ken Kavanaugh. Don Heinrich, Andy Robustelli, Jim Patton.

Al Sherman says, "I feel that our ball club has the potential to be a winner. Last year injuries hit Frank Gifford (now retired), Alex Webster, Kyle Rote, Darrell Dess and Charlie Conerly . . . we shouldn't have that much bad luck two years in a row . . . I was counting on Gifford primarily as a receiver in 1961, not as a runner. We had to find another pass-catcher with downfield speed and we think we found him in Del Shofner (acquired in a trade with the Rams) . . Erich Barnes will help offset the loss of Linden Crow (now with the Rams) in the defensive secondary. We gave up a lot of long-gainers last season, but Barnes will help tighten things up there . . . Cleveland looks like the toughest in the Eastern Division, but don't overlook those young St. Louis Cardinals. The Eagles, even without Van Brocklin, are going to be right up there. And so will the Steelers, if they can tighten their pass defense."

	1960 Results		1961 Schedule (Home games start
21	San Francisco	19	at 2:05 p.m.)
35	St. Louis	14	Sept. 17—St. Louis.
19	Pittsburgh	17	Sept. 24—Pitts.* Oct. 1—Washington.
24	Washington	24	Oct. 8-St. Louis.°
13	St. Louis	20	Oct. 15—Dallas.*
17	Cleveland	13	0ct. 22—L.A. 0ct. 29—Dallas
27	Pittsburgh	24	Nov. 5-Washington.
10	Philadelphia	17	Nov. 12—Phila.
23	Philadelphia	31	Nov. 19—Pittsburgh. Nov. 26—Cleveland.
31	Dallas	31	Dec. 3—Green Bay
17	Washington	3	at Milwaukee.
34	Cleveland	48	Dec. 10—Phila.° Dec. 17—Cleveland.
271	Totals	261	* Away

1960 Team Leaders

Rushing—Mel Triplett, 122 carries, 573 yards, 4 touchdowns; Joe Morrison, 103 carries, 346 yards, 2 touchdowns.

Passing—George Shaw, 155 attempts, 76 completions, 1,236 yards, 11 touchdowns, 13 interceptions; Charlie Conerly, 134 attempts, 66 comp etions, 954 yards, eight touchdowns, seven interceptions.

Receiving—Kyle Rote, 42 receptions, 750 yards, 10 touchdowns; Bob Schnelker, 38 receptions, 610 yards, two touchdowns.

Scoring — Pat Summerall, 13 field goals, 26 PATs, 65 points; Rote, 10 touchdowns, 60 points; Gifford, 7 touchdowns, 42 points.

New York Giants 1961 Roster

Name	Pos.	Wt.	Ht.	Year Pro	College
Barnes, Erich	DHB	198	6-3	4	Purdue
Brown, Roosevelt	OT	245	6-3	8	Morgan State
Chandler, Don	OHB	205	6-2	6	Florida
Conerly, Charlie	ФВ	185	6-1	14	Mississippi
Dess, Darrell	G	235	6-0	4	N. Carolina State
Gaiters, Bob	OHB	210	5-11	1	New Mexico State
Grier, Roosevelt	DT	285	6-5	6	Penn State
Grosscup, Lee	. QB	185	6-I	2	Utah
Hall, Pete	ФВ	200	6-3	i	Marquette
Hayes, Larry	LB	230	6-3	1	Vanderbilt
Huff, Sam		230	6-1	6	West Virginia
Janerette, Charlie	OT	250	6-3	2	Penn State
Katcavage, Jim	DE	230	6-3	6	Dayton
King, Phil	FB	225	6-4	4	Vanderbilt
Larson, Greg	C	225	6-2	ì	Minnesota
Livingston, Cliff	LB	215	6-3	8	U.C.L.A.
Lynch, Dick	DHB	200	6-1	4	Notre Dame
Modzelewski, Dick	DT	260	6-0	9	Maryland
Morrison, Joe	OHB	195	6-1	3	Cincinnati
Nolan, Dick	DHB	185	6-1	8	Maryland
Patton, Jim	DHB	185	5-10	7	Mississippi
Robustelli, Andy	DE	230	6-1	11	Arnold College
Rote, Kyle	OE	200	6-1	11	Southern Methodist
Scott, Tom	LB	220	6-2	9	Virginia
Shofner, Del	OE	185	6-3	4	Baylor
Simms, Bob	DE	210	6-1	2	Rutgers
Smith, Zeke	G	230	6-2	2	Auburn
Stits, Bill	D-OHB	195	6-0	9	U.C.L.A.
Stroud, Jack	G	235	6-I	9	Tennessee
Summerall, Pat		235	6-4	10	Arkansas
Tittle, Y. A	. ФВ	195	6-1	14	L.S.U.
Walker, Mickey	. G	210	6-0	1	Michigan State
Walton, Joe	OE	205	5-11	5	Pittsburgh
Webster, Alex	OHB	220	6-3	7	N. Carolina State
Wells, Joel	OHB	198	6-1	1	Clemson
Wietecha, Ray	C	225	6-1	9	Northwestern

PHILADELPHIA EAGLES

Oct. 22nd in Dallas Nov. 26th in Philadelphia

15th and Locust Sts.
Philadelphia 2, Pa.
President — Frank L. McNamee
Publicity — Ed Hogan
Office Phone PE 5-4014
Home Phone LI 9-2496

Colors — Kelly Green and White Franklin Field 60,546 Cap.





SKORICH

McDONALD

1960 Record — Won II, Lost 2; All-Time Record — Won 141, Lost 169, Tied 13.

Coaching Staff — Nick Skorich (first year), Jerry Williams, Charles Gauer, Lauri Niemi.

Nick Skorich says, "We have three of the best pass receivers in pro football in Tommy McDonald, Pete Retzlaff and Bobby Walston. Our running attack should improve with such ball-carriers as Clarence Peaks, Ted Dean, Billy Barnes, Theron Sapp and Tim Brown . . . We'll need offensive line replacements for Gerry Huth (a guard) and Bill Lapham (reserve center) . . . Our defensive line, a much improved group in 1960, returns intact and our overall defense should improve with the addition of linebackers Monte Lee (Texas) and Charles Strange (LSU) . . . We expect Chuck Bednarik to play only one way in 1961, but which way remains to be seen . . . I know these Eagles and with their spirit, there's no telling how far they'll go. There will be a carry-over of the winning spirit of last season. I look forward to '61 with a feeling of pride and great anticipation. We're going to hand out a few surprises to the experts already writing us off."

	1960 Results	5	1961 Schedule
24	Cleveland	41	(Home games start
27	Dallas	25	at 1:35 p.m.)
31	St. Louis	27	Sept. 17—Cleveland.
28	Detroit	10	Sept. 24—Wash. Oct 1—St. Louis.
31	Cleveland	29	Oct. 8—Pittsburgh.
34	Pittsburgh	7	Oct. 15—St. Louis.°
19	Washington	13	Oct. 22-Dallas.°
17	New York	10	Oct. 29-Wash. °
31	New York	23	Nov. 5—Chicago.
20	St. Louis	6	Nov. 12—New York.° Nov. 19—Cleveland.°
21	Pittsburgh	27	Nov. 26—Dallas.
38	Washington	28	Dec. 3—Pittsburgh.°
°17	Green Bay	13	Dec. 10—New York.
338	Totals	259	Dec. 17-Detroit.*
° Cha	ampionship G	ame	Away

1960 Team Leaders

Rushing—Clarence Peaks, 86 carries, 465 yards; Billy Barnes, 117 carries, 315 yards; Ted Dean, 113 carries, 304 yards.

Passing — Sonny Jurgenson, 44 attempts, 24 completions, 486 yards, 5 touchdowns. (Leading passer Norm Van Brocklin retired to become Minnesota Vikings coach.)

Receiving—Pete Retzlaff, 46 receptions, 826 yards, 5 touchdowns; Tommy McDonald, 39 receptions, 801 yards, 13 touchdowns; Bobby Walston, 30 receptions, 563 yards, 4 touchdowns; Billy Barnes, 19 receptions, 132 yards, 2 touchdowns.

Scoring—Bobby Walston, 15 touch-downs, 90 points; Tommy McDonald, 13 touchdowns, 78 points.

Philadelphia Eagles 1961 Roster

Name-	Pos.	Wt.	Ht. Y	Year Pro	College
Amerson, Glen	DHB	190	6-1	1	Texas Tech
Barnes, Billy	ОНВ	202	5-11	5	Wake Forest
Baughan, Maxie	LB	220	1-6	2	Georgia Tech
Bednarik, Chuck	C-LB	235	6-3	13	Pennsylvania
Brookshier, Tom	DHB	196	6-1	7	Colorado
Brown, Tim	O-DHB	190	5-11	3	Ball State Tchrs.
Burroughs, Don	DHB	186	6-4	7	Colorado State
Campbell, Marion	DT	250	6-3	8	Georgia
Campbell, Stan	G	230	6-2	8	lowa State
Carr, Jimmy	DHB	198	6-2	5	Morris Harvey
Cross, Irv	DHB	198	6-1	1	Northwestern
Dean, Ted	ОНВ	210	6-2	2	Wichita
Freeman, Bob	DHB	200	6-1	5	Auburn
Gossage, Gene	OT-G	236	6-4	2	Northwestern
Gunnels, John	DT	240	6-3	2	Georgia
Hill, King	.QB-OHB	220	6-2	4	Rice
Jurgenson, Sonny	ФВ	200	6-0	5	Duke
Keys, Howard		235	6-3	2	Oklahoma State
Khayat, Ed	DT	240	6-4	5	Tulane
Lucas, Dick	OE	210	6-2	4	Boston College
McCusker, Jim		245	6-2	4	Pittsburgh
McDonald, Tommy	ОНВ	182	5-10	5	Oklahoma
Nocera, John		215	6-I	3	lowa
Oakes, Don	O-DT	240	6-3	1	VPI
Peaks, Clarence	FB	220	6-1	4	Michigan State
Pellegrini, Bob	LB	235	6-2	5	Maryland
Renfro, Will	DE	235	6-5	5	Memphis State
Retzlaff, Pete	OE	209	6-1	6	S. Dakota State
Richardson, Jess		262	6-3	9	Alabama
Sapp, Theron		200	6-1	3	Georgia
Smith, J. D.		250	6-5	3	Rice
Sugar, Leo		230	6-1	8	Purdue
Tracey, John		225	6-3	3	Texas A&M
Walston, Bobby		191	6-1	11	Georgia
Weber, Chuck		235	6-0	7	Westchester
Wittenborn, John		230	6-2	4	SE Missouri

ST. LOUIS CARDINALS

Nov. 5th in Dallas
Dec. 10th in St. Louis
5100 Oakland Ave.
St. Louis 10, Mo.
dent — Charles W. Bidwell.

President — Charles W. Bidwell, Jr.
Publicity Director — Ed McGuire
Office Phone — JE 1-6400
Home Phone — CA 7-4145
Colors — Cardinal Red and White

Busch Stadium 33,000 Cap.





VY CROW

1960 Record — Won 6, Lost 5, Tied 1; All-Time Record — Won 166, Lost 251, Tied 25.

Coaching Staff — Frank (Pop) Ivy (fourth year), Chuck Drulis, Ray Prochaska. Ray Willsey.

Pop Ivy says, "The Cardinals have as good a chance as any team in the Eastern Conference. We are cognizant of the fact that we haven't beaten the Browns in four years; that we've beaten Philadelphia only once and have beaten New York and Pittsburgh only twice each in the same four years. The four teams mentioned figure to be in the thick of things for the Eastern title, and the Cardinals play the Giants, Browns and Eagles twice during the first half of the 14-game season, so our chances should be pretty well established after the first seven games. Losing John Crow through at least the first half of the season is a tremendous blow to our attack . . . We'll have to improve considerably in personnel and play execution to take up the slack."

	1960 Results		1961 Schedule
43	Los Angeles	21	(Home games start at 1:05 p.m.)
14	New York	35	Sept. 17—N. Y.°
27	Philadelphia	31	Sept. 24—Cleve.*
14	Pittsburgh	27	Oct. 1—Phila.° Oct. 8—New York.
12	Dallas	10	Oct. 15—Phila.
20	New York	13	Oct. 22-Wash.°
44	Washington	7	Oct. 29—Cleveland. Nov. 5—Dallas.*
27	Cleveland	28	Nov. 12—Detroit.
26	Washington	14	Nov. 19-Balt.*
17	Cleveland	17	Nov. 26—Pitts.*
6	Philadelphia	20	Dec. 3—Washington. Dec. 10—Dallas.
38	Pittsburgh	7	Dec. 17—Pittsburgh.
288	Totals	230	° Away

1960 Team Leaders

Rushing—John David Crow, 183 carries, 1,071 yards; Frank Mestnik, 104 carries, 429 yards. (Crow's 5.9-yard per try average led NFL rushers.)

Passing—John Roach, 188 attempts, 87 completions, 1,423 yards, 17 touchdowns, 18 interceptions.

Receiving—Sonny Randle, 62 receptions, 893 yards, 15 touchdowns (led league); Crow, 25 receptions, 462 yards, 3 touchdowns.

Scoring — Sonny Randle, 15 touchdowns, 90 points; John Crow, 9 touchdowns, 54 points.

St. Louis Cardinals 1961 Roster

Name—	Pos.	Wt.	Ht. Y	ear Pro	College
Anderson, Taz	OE	205	6-2	I	Georgia Tech
Bates, Ted	LB	220	6-3	3	Oregon State
Childress, Joe	OHB	200	6-0	6	Auburn
Cook, Ed	OT	240	6-2	4	Notre Dame
Conrad, Bobby Joe	OHB	195	6-2	4	Texas A&M
Crow, John David	OHB	215	6-2	4	Texas A&M
DeMarco, Bob	DE	240	6-3	I	Dayton
Driskill, Joe	DHB	195	6-1	2	NE Louisiana State
Ellzey, Charley	C	240	6-3	2	Mississippi Southern
Etcheverry, Sam	ФВ	185	5-11	1	Denver
Fischer, Pat	DHB	165	5-10	1	Nebraska
Fuller, Frank	DT	245	6-4	6	Kentucky
Gautt, Prentice	OHB	195	6-0	2	Oklahoma
Gillis, Don	C	250	6-3	4	Rice
Gray, Ken	G	240	6-2	4	Howard Payne
Guglielmi, Ralph	ФВ	200	6-I	5	Notre Dame
Hammack, Mal	FB	212	5-10	6	Florida
Henke, Ed		230	6-4	9	USC
Hill, Jimmy	DHB	190	6-2	7	Samuel Huston
Johnson, Charley		190	6-2	1	New Mexico State
Koman, Bill		230	6-3	6	North Carolina
McDole, Ronald		250	6-4	ı	Nebraska
McGee, Mike		230	6-1	2	Duke
Molnnis, Hugh	OE	220	6-3	2	Mississippi Southern
McMillan, Ernie		255	6-6	1	Illinois
Meinert, Dale	LB	220	6-2	4	Oklahoma State
Memmelaar, Dale		230	6-2	3	Wyoming
Mestnik, Frank	FB	200	6-2	2	Marquette
Norton, Jerry		195	5-11	8	SMU
Owens, Don		255	6-5	5	Mississippi Southern
Owens, Luke	DE	255	6-2	5	Kent
Perry, Gerry		240	6-4	7	California
Randle, Sonny		187	6-2	3	Virginia
Robb, Joe		230	6-3	3	TCU
Stacy, Billy		190	6-2	3	Mississippi State
West, Willie		185	5-10	2	Oregon
Wilson, Larry	DHB	187	6-0	2	Utah

WASHINGTON REDSKINS

Dec. 17th in Washington
Ninth and H Sts., N.W.
Washington, D.C.
President — George P. Marshall
Publicity — Dave Slattery
Office Phone District 7-6140
Home Phone EL 6-3568
Colors — Burgundy and Old Gold

Washington Stadium

Nov. 19th in Dallas





McPEAK

DUGAN

1960 Record — Won I, Lost 9, Tied 2; All-Time Record — Won 136, Lost 128, Tied 12.

50,000 Cap.

Coaching Staff — Bill McPeak (first year), Torgy Torgeson, Abe Gibron, Ted Marchibroda, Tim Temerario.

B.II McPeak says, "I am a born optimist — maybe that's why I expect the Redskins to jell this year. However, I do have some tangible reasons . . . This year the Redskins will operate exclusively from a three-end offense. I believe this is the finest attack in football and the Redskins can easily be adapted to it . . . I think our offensive line is strong — the switch of veteran end B.II Anderson from a flanking position to a tight end slot will aid Bill and the team. I believe we have two of the best young passing quarterbacks in football in Norman Snead and George Izo. They should be able to take full advantage of our offense — which is primarily designed for passing. Our running attack should be stronger than last year. Sam Horner is the key. He and Dick James give us a fine one-two halfback punch and fullback is set with Don Bosseler and Jim Cunningham . . . Defensively, I rate the Redskins line the equal of any in the NFL . . . I wouldn't dare rate the Eastern Conference — we all face quite a problem in dethroning the Eagles."

	1960 Results		1961 Schedule
0	Baltimore	20	(Home games start
26	Dallas	14	at 2:05 p.m.) Sept. 17—San Fran.
24	New York	24	Sept. 24-Phila.*
27	Pittsburgh	27	Oct. 1—New York.
10	Cleveland	31	Oct. 8—Cleveland.* Oct. 15—Pitts.*
7	St. Louis	44	Oct. 22-St. Louis.
13	Philad2lphia	19	Oct. 29—Phila.
14	St. Louis	26	Nov. 5—New York.* Nov. 12—Cleveland.
10	Pittsburgh	22	Nov. 19-Dallas.°
16	Cleveland	27	Nov. 26—Baltimore. Dec. 3—St. Louis.*
3	New York	17	Dec. 10—Pittsburgh.
28	Philadelphia	38	Dec. 17—Dallas.
178	Totals	309	* Away

1960 Team Leade s

Rushing — Don Bosseler, 109 carries, 428 yards, 3 touchdowns; Ralph Guglielmi, 79 carries, 247 yards, 1 touchdown; Johnny Olszewski, 75 carries, 227 yards, 3 touchdowns.

Passing — Ralph Guglielmi, 223 attempts, 125 completions, 1,547 yards, 9 touchdowns, 19 interceptions.

Receiving—Bill Anderson, 38 receptions, 488 yards, 3 touchdowns; Joe Walton, 27 receptions, 401 yards, 3 touchdowns.

Scoring—Bob Khayat, 15 FG, 19 extra points, 64 points; Dick James, 6 touchdowns, 36 points.

Washington Redskins 1961 Roster

Name—	Pos.	₩t.	Ht. Ye	ear Pro	College
Anderson, Bill	OE	214	6-3	4	Tennessee
Aveni, John	DE-Kick	210	6-3	3	Indiana
Bosseler, Don	FB	212	1-6	5	Miami (Fla.)
Breedlove, Rod	LB	220	6-2	2	Maryland
Cronin, Gene	DE	232	6-2	6	COP
Crotty, Jim	DHB	194	5-10	2	Notre Dame
Cunningham, Jim	FB	218	5-11	1	Pittsburgh
Darre, Bernie	G	230	6-3	1	Tulane
Dugan, Fred	OE	195	6-3	4	Dayton
Glick, Gary	DHB	198	6-1	6	Colorado State
Hageman, Fred	LB	240	6-5	I	Kansas
Horner, Sam	OHB	198	6-0	2	VMI
Izo, George	ФВ	220	6-3	2	Notre Dame
James, Dick	OHB	180	5-10	6	Oregon
Junker, Steve	OE	195	6-2	2	Washington State
Kerr, Jim	DH8	188	6-0	1	Penn State
Khayat, Bob		225	6-2	2	Mississippi
Krakoski, Joe		195	6-2	1	Illinois
Lage, Dick	OE	225	6-4	1	Lenoir Rhyne
Lasse, Dick	LB	225	6-2	4	Syracuse
Lawrence, Don	OT-DT	245	1-6	3	Notre Dame
Lemek, Ray	OT	240	6-1	5	Notre Dame
Luce, Lew	ОНВ	190	6-1	i	Penn State
Mattson, Riley	OT	240	6-5	ı	Огедоп
Osborne, Tom	. OE	190	6-3	2	Hastings
O'Brien, Fran	G	245	6-1	3	Michigan State
Paluck, John		240	6-2	4	Pittsburgh
Promuto, Vince	G	245	6-1	2	Holy Cross
Rutgens, Joe	DT	255	6-2	1	Illinois
Schrader, Jim		252	6-3	7	Notre Dame
Scotti, Ben	DHB	186	6-1	3	Maryland
Snead, Norman	ФВ	205	6-4	1	Wake Forest
Stynchula, Andy		245	6-3	2	Penn State
Toneff, Bob		265	6-3	9	Notre Dame
Whitlow, Bob		236	6-2	2	Arizona
Wilkins, Roy		228	6-3	4	Georgia
Wulff, Jim	DHB	184	5-10	2	Michigan State

The Western Conference

GREEN BAY PACKERS

1960 Statistical Leaders — Rushing, Jim Taylor, 230 carries, 1,101 yards, 11 touchdowns, 4.8 average; passing, Bart Starr, 172 attempts, 98 completions, 1,358 yards, 4 touchdowns, 8 interceptions; receiving, Max McGee, 38 receptions, 787 yards, 4 touchdowns.

1960 Results (Packers score first) — 14-17 Chicago; 28-9 Detroit; 35-21 Baltimore; 41-14 San Francisco; 19-13 Pittsburgh; 24-38 Baltimore; 41-7 Cowboys; 31-33 Los Angeles; 10-23 Detroit; 41-13 Chicago; 13-0 San Francisco

cisco; 35-21 Los Angeles.

1961 Schedule (local starting times) — Detroit at Milwaukee, 1:06 p.m., Sept. 17; San Francisco, 1:06 p.m., Sept. 24; Chicago, 1:06 p.m., Oct. 1; Baltimore, 1:06 p.m., Oct. 8; at Cleveland, 2:05 p.m., Oct. 15; at Minnesota, 1:35 p.m., Oct. 22; Minnesota at Milwaukee, 1:06 p.m., Oct. 29; at Baltimore, 2:05 p.m., Nov. 5; at Chicago, 1:05 p.m., Nov. 12; Los Angeles, 1:06 p.m., Nov. 19; at Detroit, 12:06 p.m., Nov. 23 (Thanksgiving Day); New York at Milwaukee, 1:06 p.m., Dec. 3; at San Francisco, 1:36 p.m., Dec. 10; at Los Angeles, 1:35 p.m., Dec. 17.

DETROIT LIONS

1960 Statistical Leaders — Rushing, Nick Pietrosante, 161 carries, 872 yards, 8 touchdowns, 5.4 average; passing, Jim Ninowski, 283 attempts, 134 completions, 1,599 yards, 2 touchdowns, 18 interceptions; receiving, Jim Gibbons, 51 receptions, 604 yards, 2 touchdowns.

1960 Results (Lions score first) — 9-28 Green Bay; 10-14 San Francisco; 10-28 Philadelphia; 30-17 Baltimore; 35-48 Los Angeles; 24-0 San Francisco; 12-10 Los Angeles; 7-28 Chicago; 23-10 Green Bay; 20-15 Baltimore;

23-14 Dallas; 36-0 Chicago.

1961 Schedule (local starting times) — Green Bay at Milwaukee, 1:06 p.m., Sept. 17; at Baltimore, 2:05 p.m., Sept. 24; San Francisco, 1:36 p.m., Oct. 1; Chicago, 1:36 p.m., Oct. 8; Los Angeles, 1:36 p.m., Oct. 15; Baltimore, 1:36 p.m., Oct. 22; at Los Angeles, 1:35 p.m., Oct. 29; at San Francisco, 1:36 p.m., Nov. 5; at St. Louis, 1:05 p.m., Nov. 12; at Minnesota, 1:35 p.m., Nov. 19; Green Bay, 12:06 p.m., Nov. 23 (Thanksgiving Day); at Chicago, 1:05 p.m., Dec. 3; Minnesota, 1:36 p.m., Dec. 10; Philadelphia, 1:36 p.m., Dec. 17.

SAN FRANCISCO 49ERS

1960 Statistical Leaders — Rushing, J. D. Smith, 174 carries, 780 yards, 5 touchdowns, 4.5 average; passing, John Brodie, 207 attempts, 103 completions, 1,111 yards, 6 touchdowns, 9 interceptions; receiving, Clyde Conner, 38 receptions, 531 yards, 2 touchdowns.

1960 Results (49ers score first) — 19-21 New York; 13-9 Los Angeles; 14-10 Detroit; 10-27 Chicago; 14-41 Green Bay; 25-7 Chicago; 0-24 Detroit; 26-14 Dallas; 30-22 Baltimore; 23-7 Los Angeles; 0-10 Green Bay;

34-10 Baltimore.

1961 Schedule (local starting times) — Washington, 1:36 p.m., Sept. 17; at Green Bay, 1:06 p.m., Sept. 24; at Detroit, 1:36 p.m., Oct. 1; Los Angeles, 1:36 p.m., Oct. 8; at Minnesota, 1:35 p.m., Oct. 15; at Chicago, 1:05 p.m., Oct. 22; at Pittsburgh, 2:05 p.m., Oct. 29; Detroit, 1:36 p.m., Nov. 5; at Los Angeles, 1:35 p.m., Nov. 12; Chicago, 1:36 p.m., Nov. 19; Minnesota, 1:36 p.m., Nov. 26; at Baltimore, 2:05 p.m., Dec. 3; Green Bay, 1:36 p.m., Dec. 10; Baltimore, 1:36 p.m., Dec. 16 (Saturday).

BALTIMORE COLTS

1960 Statistical Leaders — Rushing, Lenny Moore, 91 carries, 374 yards, 4 touchdowns, 4.1 average; passing, Johnny Unitas, 378 attempts, 190 completions, 3,099 yards, 25 touchdowns, 24 interceptions; receiving, Raymond Berry, 74 receptions, 1,298 yards, 10 touchdowns.

1960 Results (Colts score first) — 20-0 Washington; 42-7 Chicago; 21-35 Green Bay; 31-17 Los Angeles; 17-30 Detroit; 45-7 Dallas; 38-24 Green Bay; 24-20 Chicago; 22-30 San Francisco; 15-20 Detroit; 3-10 Los

Angeles: 10-34 San Francisco.

1961 Schedule (local starting times) — Los Angeles, 2:05 p.m., Sept. 17; Detroit, 2:05 p.m., Sept. 24; Minnesota, 2:05 p.m., Oct. 1; at Green Bay, 1:06 p.m., Oct. 8; at Chicago, 1:05 p.m., Oct. 15; at Detroit, 1:36 p.m., Oct. 22; Chicago, 2:05 p.m., Oct. 29; Green Bay, 2:05 p.m., Nov. 5; at Minnesota, 1:35 p.m., Nov. 12; St. Louis, 2:05 p.m., Nov. 19; at Washington, 2:05 p.m., Nov. 26; San Francisco, 2:05 p.m., Dec. 3; at Los Angeles, 1:35 p.m., Dec. 9 (Saturday); at San Francisco, 1:36 p.m., Dec. 16 (Saturday).

CHICAGO BEARS

1960 Statistical Leaders — Rushing, Rick Casares, 160 carries, 566 yards, 5 touchdowns, 3.5 average; passing, Zeke Bratowski, 175 attempts, 87 completions, 1,051 yards, 6 touchdowns, 21 interceptions; receiving, Willard Dewveall, 43 receptions, 804 yards, 5 touchdowns.

1960 Results (Bears score first) — 17-14 Green Bay; 7-42 Baltimore; 34-27 Los Angeles; 27-10 San Francisco; 24-24 Los Angeles; 7-25 San Francisco; 20-24 Baltimore; 28-7 Detroit; 17-7 Dallas; 13-41 Green Bay; 0-42

Cleveland; 0-36 Detroit.

1961 Schedule (local starting times) — at Minnesota, 1:35 p.m., Sept. 17; at Los Angeles, 8:15 p.m., Sept. 23 (Saturday); at Green Bay, 1:06 p.m., Oct. 1; at Detroit, 1:36 p.m., Oct. 8; Baltimore, 1:05 p.m., Oct. 15; San Francisco, 1:05 p.m., Oct. 22; at Baltimore, 2:05 p.m., Oct 29; at Philadelphia, 1:35 p.m., Nov. 5; Green Bay, 1:05 p.m., Nov. 12; at San Francisco, 1:36 p.m., Nov. 19; Los Angeles, 1:05 p.m., Nov. 26; Detroit, 1:05 p.m., Dec. 3; Cleveland, 1:05 p.m., Dec. 10; Minnesota, 1:05 p.m., Dec. 17.

LOS ANGELES RAMS

1960 Statistical Leaders — Rushing, Jon Arnett, 104 carries, 436 yards, 2 touchdowns, 4.2 average; passing, Billy Wade, 182 attempts, 106 completions, 1,294 yards, 12 touchdowns, 11 interceptions; receiving, Jim Phillips, 52 receptions, 883 yards, 8 touchdowns.

1960 Results (Rams score first) — 21-43 St. Louis; 9-13 San Francisco; 27-34 Chicago; 17-31 Baltimore; 24-24 Chicago; 48-35 Detroit; 38-13 Dallas; 10-12 Detroit; 33-31 Green Bay; 7-23 San Francisco; 10-3 Baltimore;

21-35 Green Bay.

1961 Schedule (local starting times) — at Baltimore, 2:05 p.m., Sept. 17; Chicago, 8:15 p.m., Sept. 23 (Saturday); Pittsburgh, 1:35 p.m., Oct. 1; at San Francisco, 1:36 p.m., Oct. 8; at Detroit, 1:36 p.m., Oct. 15; at New York, 2:05 p.m., Oct. 22; Detroit, 1:35 p.m., Oct. 29; Minnesota, 1:35 p.m., Nov. 5; San Francisco, 1:35 p.m., Nov. 12; at Green Bay, 1:06 p.m., Nov. 19; at Chicago, 1:05 p.m., Nov. 26; at Minnesota, 1:35 p.m., Dec. 3; Baltimore, 1:35 p.m., Dec. 9 (Saturday); Green Bay, 1:35 p.m., Dec. 17.

MINNESOTA VIKINGS

See page 22

The 1960 Season at a Glance

Steelers

Steelers 35, Cowboys 28

Steelers
Cowboys 14 / / U — 28
Cowboys—Doran 76 pass from LeBaron; Cone kick.
Cowboys—Dugan 7 pass from LeBaron; Cone kick.
Steelers—Carpenter 28 pass from Layne; Layne kick.
Cowboys-McIlhenny 4 run; Cone kick.
Steelers—Orr 6 pass from Layne; Layne kick.
Steelers—Dial 70 pass from Tracy; Layne kick.
Cowboys—Doran 54 pass from LeBaron; Cone kick.
Steelers—Carpenter 48 pass from Layne; Layne kick.
Steelers—Tracy 65 pass from Layne; Layne kick.

Team Statistics

First Downs	17	20
Yards Rushing		122
Yards Passing		358
Passes	15-28	17-28
Intercepted by	1	3

Rushing

Cowboys—McIlhenny, 10 for 45, 1 touchdown; Babb, 8 for 20; Dupre, 3 for 6; LeBaron, 2 for 7; Clark, 1 for minus 6. Steelers—Tracy, 14 for 64; Scales, 13 for 42; Krutko, 3 for 11; Layne, 4 for 5.

Passing

Cowboys — LeBaron, 28 attempts, 15 completions, 345 yards, 3 touchdowns, 3 interceptions.

Steelers — Layne. 25 attempts, 14 com-pletions, 288 yards, 4 touchdowns, 1 inter-ception; Tracy, 3 attempts, 1 completion, 70 yards, 1 touchdown, 0 interceptions.

Receiving Receiving
Cowboys — Doran, 4 for 154 yards, 2 touchdowns; Clarke, 2 for 75 yards; Dugan, 3 for 63 yards, 1 touchdown; McIlenny, 3 for 21 yards; Babb, 2 for 17 yards; Bielski, 1 for 15 yards.
Steelers — Carpenter, 5 for 116 yards, 2 touchdowns; Orr, 5 for 59 yards, 1 touchdown; Tracy, 4 for 82 yards, 1 touchdown; Tracy, 4 for 82 yards, 1 touchdown; McC. airen, 1 for 17 yards.

Eggles 27. Cowbovs 25

Eagles	3	3	6	13 25
Cowboys — Cone 31- Eagles — Walston 21	yar:	d fiel	id g	oal.
Eagles — Walston 27	'-ya	rd fi	eld	goal.
Eagles — McDonald Brocklin: Walston			s f	rom Van

Cowboys — Cone 45-yard field goal. Cowboys — Clark 75 pass from LeBaron; Cone kick blocked.

Eagles — Barnes 10 run; Walston kick. Cowboys - LeBaron I run: Cone kick blocked.

Eagles - Barnes 23 run: Walston kick. Cowboys — Babb 27 pass from LeBaron: Cone kick.

Team Statistics

	Cowboys	Eagles
First Downs		16
Yards Rushing	154	162
Yards Passing	194	139
Passes	10-29	11-24
Intercepted by	/ 4	5

Rushina

Cowboys - Mclihenny, 15 for 56; Dupre, 9 for 52; Babb, 6 for 26; LeBaron, 3 for 20, one touchdown.

Eagles — Peaks, 15 for 68; Barnes, 13 for 63, 2 touchdowns; Dean, 6 for 24; Retzlaff, 1 for 7.

Passina

Cowboys — LeBaron, 29 attempts, 10 completions, 194 yards, 2 touchdowns, 5

interceptions.

Eagles — Van Brocklin, 23 attempts, 11 comp.etions, 139 yards, 1 touchdown, 3 interceptions; Barnes, 1 attempt, 1 interception.

Receiving

Cowboys — Dugan, 3 for 39 yards; Dupre, 3 for 32 yards; Babb, 2 for 37 yards, 1 touchdown; Clarke, 1 for 75 yards, 1 touchdown; Doran, 1 for 11 yards, Eagles — Retzlaff, 5 for 65 yards; Barnes, 3 for 39 yards; McDonald, 1 for 16 yards, 1 touchdown; Walston, 1 for 15 yards; McDonald, 1 for 15 vards: Peaks, I for 4 yards.

Redskins 26. Cowboys 14

Redslins Cowboys	0	10 3 7 0	7 — 14
Redskins-Khayat,	15-yard	field	goal.
Cowboys—Clarke Cone kick.	32 pass	trom	LeBaron;

Redskins-James 7 pass from Guglielmi; Khayat kick. Redskins-Khayat 29-yard field goal.

Redskins—Khayat 38-yard field goal. Redskins—Khayat 10-yard field goal. C-wboys—Bielski 2-inch pass from Le-Baron; Cone kick.

Redskins-Olszewski I run; Khayat kick.

Team Statistics

	Redskins	Cowboys
First Downs	13	22
Yards Rushing	149	56
Yards Passing	. 213	275
Passes	10-16	21-37
Intercepted by	3	1

Rushing

Redskins — Bosseler, 15 for 71; James, 8 for 18; Guglielmi, 5 for 18; Glick, 1 for 15; Olszewski, 3 for 14, 1 touchdown; Vereb, 1 for 8; Horner, 2 for 5; Podoly, 3 for 0.

Cowboys — Dupre, 9 for 25; Babb, 4 for 16; McIlhenny, 7 for 12; LeBaron, 1

for 3.

Passina

Redskins — Guglielmi, 16 attempts, 10 completions, 237 yards, 1 touchdown, 1 interception.

Cowboys — LeBaron, 37 attempts, 21 completions, 296 yards, 2 touchdowns, 3

completions.

Receiving

Redskins — Podoly, 3 for 56; Bosseler, 1 for 50; Horner, 2 for 47; Anderson, 2 for 46; James, 2 for 42, 1 touchdown. Cowboys — Doran, 7 for 134; Babb, 4 for 40; Dugan, 3 for 32; Howton, 2 for 33; Clarke, 1 for 32, 1 touchdown; Dupre, 2 for 20; McIlhenny, 1 for 4; Bielski, 1 for 1, 1 touchdown.

Browns 48. Cowboys 7

Browns 7 21 14 6 — 48 Cowboys 0 0 0 7 — 7 Browns-Mitchell 46 pass from Plum; Baker kick,

Browns-Brown 5 run; Baker kick. Browns-Mitchell 30 run; Baker kick. Browns-Stephens 34 pass interception;

Baker kick. Browns-Mitchell 90 kickoff return: Baker kick.

Browns-Nagler 6 pass from Plum; Baker kick.

Browns—Caleb 5 run; Baker kick blocked. Cowboys—Howton 14 pass from Heinrich; Cone kick.

Team Statistics

	Cowboys	Browns
First Downs	8	18
Yards Rushing		200
Yards Passing	100	129
Passes		14-21
Intercepted by	0	4

Rushing

Cowboys — Mclihenny, 12 for 43; Dupre, 8 for 19; Babb, 3 for 12; LeBaron, 1 for 11; Heinrich, 1 for 3.
Browns — Gautt, 12 for 77; Mitchell, 9 for 54, 1 touchdown; Caleb, 5 for 52, 1 touchdown; Brown, 7 for 25, 1 touchdown; Dawson, 1 for 0.

Passing

Cowboys — Heinrich, 15 attempts, 6 completions, 88 yards, 1 touchdown, 2 interceptions; LeBaron, 6 attempts, 2 completions, 6 yards, 2 interceptions; Meredith, 6 attempts, 1 completion, 6 yards. Browns — Plum, 8 attempts, 6 completions, 106 yards, 2 touchdowns; Dawson,

13 attempts, 8 completions, 23 yards.

Receiving

Cowboys — Howton, 2 for 53, 1 touchdown; Dugan, 2 for 21; Doran, 1 for 14; Babb, 1 for 6; McIlhenny, 2 for 4; Dupre, 1 for 2.

Browns - Caleb, 5 for minus 18; Mitchell, I for 46, I touchdown; Murphy, 2 for 36; Brown, I for 24; Nagler, 2 for 22, I touchdown; Renfro, I for 12; Williams, I for 5.

Cardinals 12, Cowboys 10

Cardinals 0 9 0 3 — 12
Cowboys 3 0 7 — 10
Cowboys—Cone 25-yard field goal.
Cardinals—Safety | LeBaron tackled by Tracy).

Cardinals—Crow 9 run; Conrad kick. Cowboys—Dupre 3 run; Cone kick. Cardinals—Perry 18-yard field goal.

Team Statistics

inals	Cowboys
7	9
	51
	122
1-22	10-24
	i
	7 26 0 -22

Rushing

Cardina's — Crow, 24 for 143, I touch-down; Mestnik, 14 for 37; West, 3 for 22; Conrad, 2 for 15; Hammack, I for 5; Childress, I for 4.

Cowboys — Dupre, 15 for 34, 1 touchdown; Babb, 2 for 8; LeBaron, 2 for 6; Kowalczyk, 4 for 3.

Passina

Cardinals — Roach, 14 attempts, 3 completions, 58 yards, 1 interception; Izo, 6 attempts, 1 completion, 22 yards; Crow, 2 attempts, 0 completions.

Cowboys — LeBaron, 24 attempts, 10 completions, 171 yards, 1 interception.

Receiving

Cardinals — McInnis, I for 36; Randle, 2 for 32; Crow, 1 for 12.
Cowboys — Dupre, 3 for 38; Dugan, I for 49; Howton, 2 for 40; Doran, 2 for 21, Lewis, I for 19; Kowalczyk, I for 6.

Colts 45, Cowboys 7

Colts-Berry 68 pass from Unitas; Myhra kick.

Colts-Berry 52 pass from Unitas; Myhra kick.

Colts—Myhra 26-yard field goal. Colts—Berry 70 pass from Unitas; Myhra kick.

Colts-Moore 20 pass from Unitas; Myhra kick.

Colts—Pricer 2 run; Myhra kick. Cowboys—Howton 5 pass from Heinrich;

Cone kick.

Colts-Richardson 7 pass from Brown; Myhra kick.

Team Statistics

C	owboys	Colts
First Downs Yards Rushing Yards Passes Intercepted by	83 64 8-24	23 200 276 12-25 4

Rushing

Cowboys — Dupre, 10 for 36; LeBaron, 2 for 31; Babb, 3 for 8; Kowalczyk, 1 for 4; McIlhenny, 5 for 4. Coits — Pricer, 14 for 55; Hawkins, 11 for 48; Moore, 6 for 31; Brown, 2 for 35; Ameche, 7 for 22; Welch, 3 for 18; Unitas, 1 for 17; Kovac, 1 for 1.

Passina

Cowboys — Meredith, 6 attempts, 3 completions. 54 yards, 1 interception; Heinrich, 8 attempts, 2 completions, 26 yards, 1 touchdown; LeBaron, 10 attempts, 3 completions, 21 yards, 3 interceptions. Colts — Unitas, 16 attempts, 8 completions, 270 yards, 4 touchdowns; Brown, 9 attempts, 4 completions, 31 yards, 1 touchdowns.

Receiving

touchdown.

Cowboys-Dugan, 4 for 63; Howton, 3 for 44, 1 touchdown; Dupre, 1 for minus Colts — Berry, 4 for 195, 3 touchdowns; Moore, 2 for 42. I touchdown; DeCarlo, I for 20; Pricer, I for 18, I touchdown; Hawkins, I for 15; Richardson, 2 for 9, I touchdown; Kovac, I for 2.

Rams 38. Cowbovs 13

Rams	10	14	7	7 3	8
Cowboys					3
Cowboys—Cone 32-y					
Rams—Phillips 61 pa	iss i	from	Ryan	; Villa	١-
nueva kick.					
Rams—Villanueva 9-y					
Rams — Marconi 6 ru					
Cowboys—Kowalczyk					
Rams—Phillips 5 pas	ss f	rom	Ryan	; Villa	۱-
nueva kick.					

Cowboys—Cone 41-yard field goal. Rams—Marconi 75 run; Villanueva kick. Rams—Dale 40 pass from Wade; Villa-nueva kick.

Team Statistics

	Cowboys	Rams
First Downs		20
Yards Rushing		284
Yards Passing	75	222
Passes		14-32
Intercepted by	I	3

Rushing

Cowboys — Kowalczyk, 9 for 91, 1 touchdown; McIlhenny, 6 for 44; Dupre, 11 for 36; Meredith, 2 for minus 4. Rams — Marconi, 9 for 115, 2 touchdowns; Arnett, 13 for 51; Bass, 4 for 35;

Matson, 4 for 34; Thomas, 1 for 33; Wilson, 3 for 11; Ryan, 1 for 2.

Passina

Cowboys — Meredith, 28 attempts, 9 completions, 75 yards, 3 interceptions. Rams — Ryan, 18 attempts, 8 completions, 164 yards, 2 touchdowns, I interception; Wade, 5 attempts, 3 completions, 36 yards, I touchdown; Humphrey, II attempts, 3 completions, 22 yards.

Receiving

Cowboys — Kowalczyk, 2 for 27; Bielski, 2 for 22; Clarke, 1 for 17; Doran, 1 for 15; Dugan, 1 for 7; McIlhenny, 2 for minus 13.

us 13.

Rams — Phillips, 7 for 151, 2 touchdowns; Dale, I for 40, I touchdown; Shofner, 2 for 18; Thomas, I for 17; Matson, I for 9; Arnett, I for minus 3; Marconi, I for minus 10.

Packers 41, Cowboys 7

Packers	7	20	7	7 — 4	1 4
Cowboys	0			7 —	
Packers—Taylor 28					
Packers-Taylor 4					
Packers—Nitschke		rn o	inte	ercepte	d
pass; Hornung k					
Packers—Hornung	21-yard	d fie	eld q	goal.	
Backers Harring	21	J 47.	.1.4		

Packers—Hornung 21-yard field goal, Packers—Taylor 23 run; Hornung kick. Packers—Hornung 4 run; Hornung kick. Cowboys—Kowalczyk 14 pass from Mere-dith; Cone kick.

Team Statistics

	Packers	Cowboys
First Downs	20	14
Yards Rushing	165	99
Yards Passing	226	176
Passes		16-35
Intercepted by	3	2

Rushing

Packers — Taylor, 15 for 121, 3 touch-downs; Hornung, 13 for 17, 1 touchdown; Hickman, 3 for 8; Starr, 1 for 8; Moore, 3 for 4; Winslow, 2 for minus 3.

Cowboys — Mclihenny, 9 for 40; Dupre, 5 for 27; Kowalczyk, 14 for 24; Meredith, 1 for 8.

Passing

Packers — Starr, 16 attempts, 9 completions, 149 yards; McHan, 9 attempts, 3 completions, 65 yards, 2 interceptions; Hornung, 2 attempts, 1 completion, 12 vards.

Cowboys — Meredith, 16 attempts, 9 completions, 92 yards, 1 touchdown; Heinrich, 13 attempts, 5 completions, 55 yards, 1 interception; LeBaron, 6 attempts, 2 completions, 29 yards, 2 interceptions.

Receiving

Packers — McGee, 4 for 79; Dowler, 2 for 68; Hornung, 3 for 32; Taylor, 2 for 26; Knafelc, 2 for 21. Cowboys — Kowalczyk, 7 for 71, 1

touchdown; Mathews, 3 for 44; Howton, 2 for 31; McIlhenny, 3 for 19; Doran, 1 for II.

49ers 26. Cowbovs 14

49ers		3 3	3	17 26
Cowboys			. 0	7 — 14
49ers—Davis	18-vard	field	goal	
Cowboys-Dor	an'16 m	oass f	rom l	Meredith;
Cone kick.	•			
49ers—Davis	27-vard	field	goal	
40 D		£* . 1 .1		

49ers—Davis 16-yard field goal.
Cowboys—Clarke 76 pass from LeBaron: Cone kick.

49ers—Roberts 20 run; Davis kick. 49ers—Davis 22-yard field goal. 49ers—Smith 14 run: Davis kick.

Team Statistics

	Cowboys	4yers
First Downs	13	17
Yards Rushing	54	163
Yards Passing	238	151
Passes	16-29	15-33
Intercepted by	2	4

Rushing

Cowboys - Kowalczyk, 7 for 29; Dupre, II for 23; McIlhenny, 4 for 6.
49ers — Brodie, 4 for 65; Smith, 12
for 50, 1 touchdown; Roberts, 15 for 44,
1 touchdown; Norton, 1 for 9; McElhenny, I for 7; Perry, I for 3.

Passing

Cowboys — LeBaron, 17 attempts, 9 completions, 184 yards, 1 touchdown, 3 interceptions; Meredith, 12 attempts, 7 completions, 54 yards, 1 touchdown, 1 interception.

49ers — Brodie, 29 attempts, 13 com-pletions, 128 yards, 2 interceptions; Tittle, 4 attempts, 2 completions, 23 yards.

Receiving

Cowboys — Clarke, 2 for 82, 1 touchdown; Dugan, 4 for 61; Kowalczyk, 2 for 36; Dupre, 6 for 31; Doran, 2 for 28, 1 touchdown.

49ers — Conner, 4 for 42; Roberts, 2 for 36; Owens, 2 for 25; Stickles, 2 for 23; Smith, 4 for 14; Mackey, 1 for 11.

Bears 17. Cowbovs 7

CowboysBears					
Bears—Casares 5 ri Bears—Morris 20 p.	un; Ave	ni k	ick.	-	• •
kick.					

Cowboys-McIlhenny 64 pass from Heinrich; Cone kick. Bears—Aveni 20-yard field goal.

Team Statistics

	Bears	Cowboys
First Downs	16	12
Yards Rushing	221	44
Yards Passing	58	164

Passes	. 11-24	14-31
Intercepted by	. 0	2

Rushing

Bears — Galimore, 12 for 87; Casares, 11 for 49, I touchdown; Morris, 10 for 37; Douglas, I for 28; Adams, 3 for 17; Brown, I for 1.

Cowboys — McIlhenny, 17 for 34; Babb, 6 for 10; Heinrich, 1 for 0; Ko-walczyk, 2 for 0.

Passina

Bears — Brown, 17 attempts, 8 completions, 73 yards, 1 touchdown, 1 interception; Bratkowski, 7 attempts, 3 completions, 20 yards, 1 interception.

Cowboys — Heinrich, 25 attempts, 10 completions, 202 yards, 1 touchdown; Le-Baron, 6 attempts, 4 completions, 26

vards.

Receiving

Bears — Dooley, 5 for 40; Coia, 1 for 28; Morris, 2 for 26, 1 touchdown; Dewveall, 1 for 4; Galimore, 1 for 2; Adams, 1 for minus 7.

Cowboys — Doran, 7 for 81; McIlhenny, 2 for 85, I touchdown; Dugan, I for 31; Babb, I for 25; Clarke, 2 for 9; Kowalczyk, I for minus 3.

Cowboys 31, Giants 31

	10	
Giants	. 7	3 7 — 31
Giants-Triplett 10 pass	trom	Snaw; Sum-
merall kick.	_	

Giants—Rote 28 pass from Shaw; Sum-Giants—Rote 28 pass from Shaw; Sum-

merall kick. Cowboys-Dupre 21 pass from LeBaron: Cone kick.

Cowboys—Cone II-yard field goal. Giants—Summerall 26-yard field goal. Cowboys—Dupre 25 pass from LeBaron; Cone kick.

Giants-Schnelker 26 pass from Grosscup; Summerall kick.

Cowboys-Howton II pass from LeBaron: Cone kick.

Team Statistics

	Giants	Cowboys
First Downs	19	19
Yards Rushing	i i 4	76
Yards Passing	213	258
Passes	13-27	17-35
Intercepted by	2	1

Rushing

Giants — Sutton, 7 for 62; Morrison, 9 for 34, 1 touchdown; Triplett, 12 for 29; Shaw, 3 for minus 11. Cowboys — McIlhenny, 8 for 34; Dupre, 8 for 27, I touchdown; LeBaron, 3 for 14; Kowalczyk, 6 for 1; Babb, 5 for minus

Passing

Giants — Shaw, 16 attempts, 8 completions, 2 touchdowns, 1 interception; Grosscup, 11 attempts, 5 completions, 26 yards, I touchdown.

Cowboys — LeBaron, 35 attempts, 17 completions, 267 yards, 3 touchdowns, 2 interceptions.

Receiving

Giants — Schnelker, 5 for 69, 1 touchdown; Rote, 3 for 69, 1 touchdown; Kimber, 1 for 41; Morrison, 2 for 21; Webster, 1 for 14; Triplett, 1 for 10.

Cowboys — Dupre, 3 for 82, 2 touchdowns; Howton, 6 for 78, 1 touchdown; Doran, 3 for 62; Babb, 3 for 15; Dugan, 1 for 22; McIlhenny, 1 for 8.

Lions 23, Cowboys 14

Cowboys 0 7 0 16 0 -- 23 Lions-Pietrosante 43 run; Martin kick. Lions-Safety, snapback on punt out of end zone. Lions—Pietrosante 40 run; Martin kick. Cowboys—Dupre 1 run; Cone kick. Lions—Cogdill 7 pass from Morrall; Mar-

Cowboys—Howton 31 pass from LeBaron; Cone kick.

Cowhove

Team Statistics

	Lions	Cowboys
First Downs	17	24
Yards Rushing		114
Yards Passing		172
Passes		18-27
Intercepted by	1	0

Rushina

Lions — Pietrosante, 21 for 142, 2 touchdowns; Lewis, 12 for 58; Morrall, 3 for 20; Webb, 3 for 0; Barr, I for minus

Cowboys — Dupre, 15 for 83, 1 touchdown; Babb. 2 for 18; LeBaron, 3 for 5; Kowa.czyk, 7 for 4; McIlhenny, 3 for 4.

Passing

Lions — Morrall, 14 attempts, 12 com-pletions, 145 yards, 1 touchdown. Cowboys — LeBaron, 27 attempts, 18 completions, 195 yards, 1 touchdown, 1 interception.

Receiving

Lions — Cassady, 5 for 63; Gibbons, 5 for 61; Cogdill, 2 for 21, 1 touchdown. Cowboys — Howton, 6 for 84, 1 touchdown; Dugan, 6 for 73; Doran, 2 for 23; Dupre, 2 for 17; Kowalczyk, 1 for 6; Mc-Ilhenny, I for minus 8.

Opp.

FINAL 1960 DALLAS COWBOYS STATISTICS

RESULTS (0-11-1) TEAM STATISTICS Cowboys

Opp.

COMPO	y >	- • •	28	Steelers	35
180	First Downs	216	25	Eagles	27
57	1st Downs Rushing	106	14	Redskins	26
105	1st Downs Passing	97	7	Browns	48
18	1st Downs Penalty	13	10	Cardinals	12
1049	Net Yds. Rushing	2242	7	Colts	45
2388	Yds. Gain Passing	2305	13	Rams	38
284	Yds. Lost Att. Pass	175	.7	Packers	41
	Net Yds. Passing	2130	14	49ers	26
2104		4372	21	Bears	17
3153	Net Offense Yds.		31	Giants	31
354	Pass Attempts	393	14 177	Lions TOTALS	23
163	Passes Complete	159	177		369
33	Passes Had Intercpd.	15		SCORING	
60	No. of Punts	50	Player		Pts.
2508	Punt Yardage	2068	Cone, 21	PAT, 6 FG	39
41.8	Punt Average	41.3	Dupre, 5	TDs	30
21	No. of Fumbles	21	Howton,	4_TDs	24
17	Own Fumbles Lost	11	Doran, 3	TDs	18
62	No. of Penalties	72	Clarke, 3	IDs	18
600	Yds. Lost Penalties	6711/2	Kowalczyl	(, 2 IDS	12
			Mclihenny Babb, I		12
24	No. Punt Returns	20	Dugan, I		,
8.0	Avg. Yds. Punt Returns	3.2	LeBaron,	ודה	ž
66	No. Kickoff Returns	30	Bielski, I	TD T	Å
1242	Ttl. Yds. Kickoff Return	915	TOTALS,	23 TDs, 21 PAT, 6 FG	177

		PASSI	NG			
					Avg.	
Player A	tt. Comp.	Pct	. Int.	Yards	Gain	TDs
LeBaron 2:	25 111	.493	25	1736	15.6	12
	68 29	.426	. 5	281	9.7	2
Heinrich	61 23	.377	3	371	16.1	3
TOTALS 3!	54 163	.460	33	2388	14.7	17
RECEIV	VING			RUSHI	NG	
Player	Caught	Yds.	Player		TC	NG
•		554	Dupre		104	362
Doran		46 l	Mclihanny		96	321
Howton		363	Kowalczyk		50	156
Dupre		216	LeBaron	 	16 39	94 115
Babb		140	Babb Heinrich			3
		120	Meredith			4
McIlhenny			Clarke			-6
Kowalczyk		143 290				1049
Clarke					TIONE	
Bielski		38	_	NTERCEP		v
Mathews		44	Player		No.	Yds. Ret.
Lewis		19	Bishop			!3 !!
TOTALS	163	2388	Franckhauser			27
			Bercich Hansen			14
PUNT	ING		Patera			24
		A	Tubbs			5
	No.	Avg.	Braatz		i	4
Sherer		42.5	Cronin		1	2
TOTALS		33.0 41.8				0 100
	VI	CVOEE I	RETURNS			
Player	KIN	CKOFF I		No.	rds. Rtn.	Avg.
*Butler				20	399	19.9
				20 25	509	19.8
**Franckhauser				10	205	20.5
Mooty				2	44	22.0
Dupre Dowdle				2	22	11.0
				í	13	13.0
Putnam Bielski				i	4	4.0
				3	46	15.3
					70	19.9
				-	n	0.0
Kowaiczyk				Ĭ	0	0.0
Kowalczyk Sherer				1	0	0.0
Kowalczyk Sherer TOTALS				Ĭ	-	
Kowalczyk Sherer	d return of FG d return of FG	Attempt Attempt		1	0	0.0
Kowalczyk Sherer TOTALS *—includes 35 yard	d return of FG d return of FG	Attempt		1	0 1242	0.0 18.8
Kowalczyk Sherer TOTALS *—includes 35 yard	d return of FG d return of FG	Attempt Attempt		1	0	0.0
Kowalczyk Sherer TOTALS *—includes 35 yard *°—includes 16 yard	d return of FG d return of FG	Attempt Attempt	TURNS	1 1 66	0 1242	0.0
Kowalczyk Sherer TOTALS *—includes 35 yard *°—includes 16 yard	d return of FG d return of FG	Attempt Attempt PUNT RE	TURNS	1 1 66 No.	0 1242 Yds.	0.0 18.8 Avg.
Kowalczyk Sherer TOTALS *—includes 35 yard *°—includes 16 yard	d return of FG d return of FG	Attempt Attempt PUNT RE	TURNS	1 66 No.	0 242 Yds. 31	0.0 18.8 Avg. 10.1

COWBOYS RECORDS

Team Single-Game Records

		MOST FIRST DOWNS		
Cowboys	24	vs. Detroit	Dec. 11,	1960
Opp.	23	Baltimore		
• • •		FEWEST FIRST DOWNS		
Cowboys	8	vs. Cleveland	Oct 16	1940
Opp.	13	Washington		
Opp.		_		.,
- 1		MOST FIRST DOWNS RUSHING	D 11	
Cowboys	11	vs. Detroit		
Орр.	12	St. Louis		
		Baltimore		
			Oci. 30,	1700
		FEWEST FIRST DOWNS RUSHING		
Cowboys	1	vs. Chicago		
_	_	and St. Louis	Oct. 23,	1960
Орр.	5	Washington	Oct. 9,	1960
		MOST FIRST DOWNS PASSING		
Cowboys	17	vs. Washington		
Орр.	13	Pittsburgh	Sept. 24,	1960
		FEWEST FIRST DOWNS PASSING		
Cowboys	3	vs. Cleveland	Oct. 16,	1960
Орр.	4	St. Louis	Oct. 23,	1960
		MOST FIRST DOWNS BY PENALTIES		
Cowboys	5	vs. Detroit	Dec. 11.	1960
Opp.	3	San Francisco	Nov. 20,	1960
		FEWEST FIRST DOWNS BY PENALTIES		
Cowboys	0	vs. San Francisco	Nov. 20.	1960
00,,50,5	•	Green Bay		
		Baltimore		
Opp.	0	Pittsburg		
~ F F .		Washington		
		Chicago		
		MOST NET YARDS RUSHING		
Cowboys	164	vs. Los Angeles	Nov. 6.	1960
Орр.	281	Los Angeles		
- 1. 1.		FEWEST NET YARDS RUSHING	•	_
C	44	vs. Chicago	New 27	1040
Cowboys Opp	114	New York		
COD	117	11017 I UIN		, , , ,

	N	IOST TOTAL YARDS GAINED PASS	
Cowboys	345	vs. Pittsburgh	Sept. 24, 1960
Орр.	358	Pittsburgh	Sept. 24, 1960
	FE	WEST TOTAL YARDS GAINED PAS	SING
Cowboys	75	vs. Los Angeles	Nov. 6, 1960
Opp.	80	St. Louis	Oct. 23, 1960
• • •	МС	ST YARDS LOST ATTEMPTING TO	
Cowboys	54	vs. Chicago	Nov. 27, 1960
Opp.	47	Cleveland	Oct. 16, 1960
- 1-1	EEVA	EST YARDS LOST ATTEMPTING TO	
Cowboys	9	vs. Philadelphia	Sept. 30, 1960
COMBOYS	,	New York	Dec. 4, 1960
Opp.	0	Philadelphia	Sept. 30, 1960
- • • •		St. Louis	Oct. 23, 1960
		Green Bay	Nov. 13, 1960
		MOST NET YARDS PASSING	
Cowboys	323	vs. Pittsburgh	Sept. 24, 1960
Opp.	353	Pittsburgh	Sept. 24,1960
- , ,		FEWEST NET YARDS PASSING	
^ 1		vs. Los Angeles	Nov 6 1960
Cowboys	61	St. Louis	Oct 23 1960
Орр.	80		
		MOST NET YARDS TOTAL OFFEN	SE
Cowboys	395	vs. Pittsburgh	Sept. 24, 1960
Орр.	500	Los Angeles	
		FEWEST NET YARDS TOTAL OFFER	ISE
Cowboys	147	vs. Baltimore	Oct. 30, 1960
Opp.	279	Chicago	Nov. 27, 1960
		MOST FUMBLES	
Cowboys	3	vs. Los Angeles	Nov. 6, 1960
	•	San Francisco	Nov. Zu, 1900
		Detroit	Dec. 11, 1960
Opp.	5	New York	Dec. 4, 1960
		FEWEST FUMBLES	
Cowboys	0	vs. Washington	Oct. 9, 1960
Opp.	ñ	Pittchurah	
Opp.	•	Loc Angoloc	
		San Francisco	Nov. 20, 1960
		MOST FUMBLES LOST	
Cowboys	3	ve San Francisco	Nov. 20, 1960
Opp.	3	Detroit	Dec. 11, 1960
Opp.	•		
0 1	_	FEWEST FUMBLES LOST	Oct 9 1960
Cowboys	0	vs. Washington Pittsburgh	Sept. 24, 1960
Орр.	0	Los Angeles	Nov. 6. 1960
		San Francisco	Nov. 20. 1960
		Jan Hancisco	

MOST PENALTIES

		MOSI I ERASIA	
Cowboys	8	vs. Detroit	
Орр.	10	Los AngelesNov. 6, 1960	
		FEWEST PENALTIES	
Cowboys	I	vs. WashingtonOct. 9, 1960	
Opp.	3	New York Dec. 4, 1960	
		MOST YARDS LOST ON PENALTIES	
Cowboys	117	vs Detroit	
Opp.	149	Los Angeles Nov. 6, 1960	
• • •	F	EWEST YARDS LOST ON PENALTIES	
Cowboys	15	vs. Washington Oct. 9, 1960	
Opp.	22	St. Louis Oct. 23, 1960	
		MOST PUNTS	
Cowboys	7	vs. Cleveland Oct. 16, 1960	
COWDOYS	•	Chicago Nov. 27, 1960	
		New York Dec. 4, 1960	
Орр.	6	Cleveland Oct. 16, 1960	
~ F F .		Chicago	
		New York Dec. 4, 1960	
		FEWEST PUNTS	
Cowboys	3	vs. Philadelphia	
	-	Detroit Dec. 11, 1960	
Орр.	2	Green Bay Nov. 13, 1960	
- • • •		San Francisco Nov. 20, 1960	
		Detroit Dec. 11, 1960	
		MOST YARDS PUNTS	
Cowboys	319	vs. Cleveland Oct. 16, 1960	
Opp.	302	Cleveland Oct. 16, 1960	
- 1-1-		FEWEST YARDS PUNTS	
Cowboys	99	vs. Detroit Dec. 11, 1960	
Opp.	80	San Francisco Nov. 20, 1960	
Opp.		20, 1700	
CI	L	Individual Comon Donauda	
COMI	DOYS	Individual Season Records	
	_	RUSHING	
Most Yds	Gained	362 — 1 G. Dupre 1960	

Most Yds. Gained Most Carries Best Avg. (50 plus carries) Best Avg. (25-49 carries) Best Avg. (less than 25) Most TD's Rushing	104 — L. G. Dupre 3.5 — L. G. Dupre 2.9 — Gene Babb (39 for 115) 5.9 — Eddie LeBaron (16 for 94)	1960 1960 1960 1960
	PASSING	
Most Attempts	225 - Eddie LeBaron	1960
	III - Eddie LeBaron	
Most Yds. Gained	1.736 — Eddie LeBaron	1960

Most TD Passes Best Percentage Most Had Intercepted Best Gain Avg. Per Completion Poorest Percentage	
-	RECEIVING
Most Catches Most Yds. Gained Most Touchdowns Best Avg. Gn. per Catch	31 — Jim Doran 1960 554 — Jim Doran 1960 4 — Bill Howton 1960
2001 1 1 1 gr	
Most Points Most Touchdowns Most PATs Most Field Goals Most PAT Attempts Most FG Attempts	5 — L. G. Dupre 1960 21 — Fred Cone 1960 6 — Fred Cone 1960 23 — Fred Cone 1960
·	DEFENSE
Most Unass't. Tackles	47 — Jerry Tubbs 1960 101 — Jerry Tubbs 1960 148 — Jerry Tubbs 1960 3 — Don Bishop 1960 27 — Tom Franckhauser 1960
Most Kickoff returns	24 — Bob Bercich (2 int.) 1960
Most yds. gn. KO rets	
Most Punt Returns	13 — Tom Franckhauser
Mast ada an ount out	
Most yds. gn. punt rets Most returns of FG att's	
Most felulits of PG all S	Tom Franckhauser
Most yds. gn. on FG returns	1040
	ingle-Game Records
	ARDS GAINED RUSHING
Cowboys 91 Walt Ko	owalczyk vs. Los Angeles Nov. 6, 1960 row, St. Louis Oct. 23, 1960
Opp. 143 John Cr	
	MOST CARRIES
Cowboys 17 Don Mc Opp. 24 John Cr	Ilhenny vs. Chicago Nov. 27, 1960 row, St. Louis Oct. 23, 1960
	T RUN FROM SCRIMMAGE
Cowboys 34 Walt Ko	owalczyk vs. Los Angeles
Opp. 75 Ed Sutto	on, New York Dec. 4, 1960

		MOST PASSES ATTEMPTED
Cowboys	37	Eddie LeBaron vs. WashingtonOct. 9, 1960
Орр.	29	John Brodie, San FranciscoNov. 20, 1960
		MOST PASSES COMPLETED
Cowboys	21	Eddie LeBaron vs. Washington Oct. 9, 1960
Орр.	16	Bobby Layne, Pittsburgh Sept. 24, 1960
		MOST YARDS GAINED PASSING
Cowboys	345	Eddie LeBaron vs. Pittsburgh Sept. 24, 1960
Орр.	288	Bobby Layne, Pittsburgh Sept. 24, 1960
		MOST TOUCHDOWN PASSES
Cowboys	3	Eddie LeBaron vs. Pittsburgh Sept. 24, 1960
_		Eddie LeBaron vs. New York Dec. 4, 1960
Opp.	4	Bobby Layne, Pittsburgh
nass two	inches	Eddie LeBaron to Dick Bielski, vs. Washington, Oct. 9,
1960.)	menes	Eddid Eddidin to Dien Dienen, ist is assumption, Den 71
		LONGEST COMPLETION
Cowboys	76	Eddie LeBaron to Frank Clarke
00,100,3	, ,	vs. San FranciscoNov. 20, 1960
Орр.	70	Tom Tracy to Buddy Dial,
		Pittsburgh Sept. 24, 1960
		Johnny Unitas to Raymond Berry, Baltimore
		MOST PASSES HAD INTERCEPTED
0 1	-	Eddie LeBaron vs. PhiladelphiaSept. 30, 1960
Cowboys Opp.	5 3	Ralph Guglielmi, WashingtonOct. 9, 1960
Орр.	_	OST YARDS LOST ATTEMPTING TO PASS
0 1		Eddie LeBaron vs. St. Louis Oct. 23, 1960
Cowboys	49 39	Milt Plum, Cleveland
Орр.	37	MOST PASS RECEPTIONS
o 1	-	Jim Doran vs. Washington Oct. 9, 1960
Cowboys	7	lim Doran vs. Chicago Nov. 27, 1960
		Walt Kowalczyk vs. San Francisco
Орр.	7	Jim Phillips, Los Angeles Nov. 6, 1960
	м	OST YARDS GAINED ON RECEPTIONS
Cowboys	154	lim Doran ve Pittsburgh Sept. 24, 1960
Opp.	195	Raymond Berry, Baltimore Oct. 30, 1960
• •	MOS	T TOUCHDOWNS ON PASS RECEPTIONS
Cowboys	2	lim Doran vs. Pittsburgh
	-	I G Dupre vs New York Dec. 4, 1960
Орр.	3	Raymond Berry, Baltimore Oct. 30, 1960
		MOST POINTS SCORED
Cowboys	8 1	L. G. Dupre vs. New York Dec. 4, 1960
Opp.	18	Raymond Berry, Baltimore Oct. 30, 1960

MOST TOUCHDOWNS

Cowboys	~3	L. G. Dupre vs. New York	Doc 4	1960
Opp.	3 3	Bobby Mitchell, Cleveland	Oct. 16.	1960
• •		Raymond Berry, Baltimore	Oct. 30,	1960
		Jim Taylor, Green Bay	Nov. 13,	1960
		MOST EXTRA POINTS CONVERTED		
Cowboys	4	Fred Cone vs. Pittsburgh		
_		Fred Cone vs. New York		
Орр.	6	Sam Baker, Cleveland Steve Myhra, Baltimore		
				1,00
		MOST EXTRA POINTS ATTEMPTED		
Cowboys	4	Fred Cone vs. Pittsburgh	Sept. 24,	1960
Орр.	7	Fred Cone vs. New York Sam Baker, Cleveland		
Орр.	,	·		.,
		MOST FIELD GOALS MADE		
Cowboys	2	Fred Cone vs. Philadelphia	Sept. 30,	1960
_		Fred Cone vs. Los Angeles	Nov. 6,	1960
Орр.	4	Ed Khayat, Washington Tommy Davis, San Francisco	Oct. 9,	1960
		Tommy Davis, San Francisco	1407. 20,	1700
		MOST FIELD GOALS ATTEMPTED		
Cowboys	3	Fred Cone vs. Chicago	Nov. 27,	1960
Орр.	6	Tommy Davis, San Francisco	Nov. 20,	1960
		LONGEST FIELD GOAL		
Cowboys	45	Fred Cone vs. Philadelphia	Sept. 30,	1960
Орр.	38	Ed Khayat, Washington	Oct. 9,	1960
		COWBOYS DEFENSE		
Most unassist	ted tacl	kles 9 - Jerry Tubbs vs. San Fran	Nov. 20,	1960
Most assiste		es 15 — Jerry Tubbs vs. Chicago	Nov. 27,	1960
Most tackles			Nov. 2/1	1960 1960
Most yds. gn Longest ret.				1960
Most kickoff				1960
		Tom Franckhauser vs. NY	Dec. 4,	1960
Most yds. K	O rets.	105 — Tom Franckhauser vs.		
	_	Pittsburgh (3 returns)	.Sept. 24,	1960
Longest KO : Most punt re			Sept. 24,	1960
Longest pun		n 46 - Bill Butler vs. Cleveland	Oct. 16.	1960
Most yds. pu		ns 58 — Bill Butler vs.		
•		Cleveland (2 returns)	Oct.16,	1960

LEAGUE LEADERS BY YEARS

SCORING

		TDs	PATs	FGs	Total
1932	Dutch Clark, Portsmouth	4	6	3	39
1933	Ken Strong, Giants	6	13	5	64
	Glenn Presnell, Portsmouth	6	10	6	64
1934	Jack Manders, Bears	3	31	10	79
1935	Dutch Clark, Lions	6	16	1	55
1936	Dutch Clark, Lions	7	19	4	73
1937	Jack Manders, Bears	5	15	8	69
1938	Clark Hinkle, Packers	7	7	3	58
1939	Andy Farkas, Redskins	11	2	0	88
1940	Don Hutson, Packers	7	15	0	57
1941	Don Hutson, Packers	12	20	0	95
1942	Don Hutson, Packers	17	33	1	138
1943	Don Hutson, Packers	12	36	3	117
1944	Don Hutson, Packers	9	31	0	85
1945	Steve Van Buren, Eagles	18	2	0	110
1946	Ted Fritsch, Packers	10	13	9	100
1947	Pat Harder, Cards	7	39	7	102
1948	Pat Harder, Cards	6	53	7	110
1949	Pat Harder, Cards	8	45	3	102
	Gene Roberts, Giants	17	0	0	102
1950	Doak Walker, Lions	11	38	8	128
1951	Elroy Hirsch, Rams	17	0	0	102
1952	Gordy Soltau, 49ers	7	34	6	94
1953	Gordy Soltau, 49ers	6	48	10	114
1954	Bob Walston, Eagles	11	36	4	114
1955	Doak Walker, Lions	7	27	9	96
1956	Bobby Layne, Lions	5	33	12	99
1957	Sam Baker, Redskins	1	29	14	77
	Lou Groza, Browns	0	32	15	77
1958	James Brown, Browns	18	0	0	108
1959	Paul Hornung, Packers	7	31	7	94
1960	Paul Hornung, Packers	15	41	15	*176
* League	Record				

PASSING

		Passes	Comp.	Yds.	TDs	intcp.
1932	Arnie Herber, Packers	101	37	639	9	9
1933	Harry Newman, Giants	132	53	963	8	17
1934	Arnie Herber, Packers	115	42	799	8	12
1935	Ed Danowski, Giants	113	57	795	9	9
1936	Arnie Herber, Packers	173	77	1,239	9	13
1937	Sam Baugh, Redskins	171	81	1,127	7	14
1938	Ed Danowski, Giants	129	70	848	8	8
1939	Parker Hall, Rams		106	1,227	9	13
1940	Sam Baugh, Redskins		111	1,367	12	10

1941	Cecil Isbell, Packers	117	1,479	15	11
1942	Cecil Isbell, Packers 268	146	2,021	24	14
1943	Sam Baugh, Redskins 239	133	1,754	23	19
1944	Frank Filchock, Redskins 147	84	1,139	13	9
1945	Sam Baugh, Redskins	128	1,669	11	4
1946	Bob Waterfield, Rams	127	1,747	18	17
1947	Sam Baugh, Redskins *354	*210	*2,938	25	15
1948	Tommy Thompson, Eagles	141	1,965	25	- 11
1949	Sam Baugh, Redskins 255	145	1,903	18	14
1950	Norm Van Brocklin, Rams	127	2,061	18	14
1951	Bob Waterfield, Rams	88	1,566	13	10
1952	Norm Van Brocklin, Rams	113	1,736	14	17
1953	Otto Graham, Browns258	167	2,722	11	9
1954	Norm Van Brocklin, Rams	139	2,637	13	21
1955	Otto Graham, Browns	98	1,721	15	8
1956	Ed Brown, Bears 168	96	1,667	11	12
1957	Tommy O'Connell, Browns 110	63	1,229	9	8
1958	Eddie LeBaron, Redskins 145	79	1,365	11	10
1959	John Unitas, Colts 367	193	2,899	32	14
1960	Milt Plum, Browns 250	151	2,297	21	5
* 1	Decord				

* League Record

RECEIVING

		Caught	Yards	Avg. Gain	TDs
1932	Luke Johnsos, Bears	24	321	13.4	2
1933	John Kelley, Brooklyn		219	10.4	3
1934	Joe Carter, Eagles	16	237	14.8	3
1935	Tod Goodwin, Giants	26	432	16.6	4
1936	Don Hutson, Packers	34	526	15.5	9
1937	Don Hutson, Packers	41	552	13.5	7
1938	Gaynell Tinsley, Cards	41	516	12.6	1
1939	Don Hutson, Packers	34	846	24.9	6
1940	Don Looney, Eagles	58	707	12.2	4
1941	Don Hutson, Packers	58	738	12.7	10
1942	Don Hutson, Packers		1,211	16.4	*17
1943	Don Hutson, Packers	46	776	16.5	11
1944	Don Hutson, Packers	58	866	14.6	9
1945	Don Hutson, Packers	47	834	17.1	9
1946	Jim Benton, Rams		981	15.5	6
1947	Jim Kearne, Bears	64	910	14.2	10
1948	Tom Fears, Rams		698	13.7	4
1949	Tom Fears, Rams	77	1,013	13.2	9
1950	Tom Fears, Rams	*84	1,116	13.3	7
1951	Elroy Hirsch, Rams		*1,495	22.7	*17
1952	Mac Speedie, Browns		911	14.7	5
1953	Pete Pihos, Eagles		1,049	16.7	10
1954	Pete Pihos, Eagles		872	14.5	10
.,	Billy Wilson, 49ers		830	13.8	5
1955	Pete Pihos, Eagles		864	13.9	7
1956	Billy Wilson, 49ers		889	14.8	5
1957	Billy Wilson, 49ers		757	14.6	6
1958	Raymond Berry, Colts		794	14.2	9
	Pete Retzlaff, Eagles		766	13.7	2
1959	Raymond Berry, Colts		959	14.5	14
1960	Raymond Berry, Colts		1,298	17.5	10

^{*} League Record

BALL CARRYING

		Yds.	Attempts	Avg.	TDs
1932	Bob Campiglio, Stapleton	504	104	4.8	
1933	Cliff Battles, Redskins	737	146	5.1	
1934	Beattie Feathers, Bears	1,004	101	9.9	
1935	Doug Russell, Cards	499	140	3.6	
1936	Tuffy Leemans, Giants	830	206	4.0	
1937	Cliff Battles, Redskins	874	216	4.1	
1938	Whizzer White, Steelers	567	152	3.7	4
1939	Bill Osmanski, Bears	699	121	5.8	7
1940	Whizzer White, Lions	514	146	3.5	5
1941	Clarence Manders, Brooklyn	486	111	4.4	7
1942	Bill Dudley, Steelers	696	162	4.3	5
1943	Bill Paschal, Giants	572	147	3.9	10
1944	Bill Paschal, Giants	737	196	3.8	9
1945	Steve Van Buren, Eagles	832	143	5.8	15
1946	Bill Dudley, Steelers	604	146	4.1	3
1947	Steve Van Buren, Eagles	800,1	217	4.6	14
1948	Steve Van Buren, Eagles	945	201	4.7	10
1949	Steve Van Buren, Eagles	1,146	263	4.4	11
1950	Marion Motley, Browns	810	140	5.8	3
1951	Eddie Price, Giants	971	271	3.6	7
1952	Don Towler, Rams	894	156	5.7	10
1953	Joe Perry, 49ers	1,018	192	5.3	10
1954	Joe Perry, 49ers	1,049	173	6.1	8
1955	Alan Ameche, Colts	961	213	4.5	9
1956	Rick Casares, Bears	1,126	234	4.8	12
1957	James Brown, Browns	942	202	4.7	9
1958	James Brown, Browns*	1,527	257	5.9	17
1959	James Brown, Browns	1,329	*290	4.6	14
1960	James Brown, Browns	1,257	215	5.8	9
* League	Record				

INTERCEPTIONS

		No.	Yards L	ongest
1941	Marshall Goldberg, Cardinals	7	54	16
1942	Bulldog Turner, Bears	8	96	42
1943	Sam Baugh, Redskins	11	112	23
1944	Howie Livingston, Giants	9	172	40
1945	Roy Zimmerman, Eagles	7	90	23
1946	Bill Dudley, Steelers	10	242	80
1947	Frank Reagan, Giants	10	203	71
1948	Dan Sandifer, Redskins	13	258	54
1949	Bob Nussbaumer, Cardinals	12	157	88
1950	Orban Sanders, Yanks	13	199	29
1951	Otto Schnellbacher, Giants	11	194	46
1952	Dick Lane, Rams*	14	*298	80
1953	Jack Christiansen, Lions	12	238	92
1954	Dick Lane, Cardinals	10	181	64
1955	Willard Sherman, Rams	11	101	36
1956	Lindon Crow, Cardinals	11	170	42

	Milt Davis, Colts		10	219	75
1957	Jack Christiansen, Lions		10	137	52
	Jack Butler, Steelers			85	20
1958	Jim Patton, Giants		11	183	42
	Dean Derby, Steelers			127	24
1959	Milt Davis, Colts			119	57
	Don Shinnick, Colts		7	70	23
1960	Dave Baker, 49ers		10	96	28
	Jerry Norton, Cardinals		10	96	26
* Leagu	ie Record				
	KICKOFF	DETII	DNC		
	KIOKOTT	KE I O	No.	Yards	Avg.
1942	Marshall Goldberg, Cardinals			393	26.2
1943	Ken Heineman, Dodgers			442	27.6
1944	Bob Thurbon, Steelers			291	24.2
1945	Steve Van Buren, Eagles			373	28.7
1946	Abe Karnofsky, Yanks			599	28.5
1947			29	797	27.4
1948	Joe Scott, Giants			569	28.5
1949	Don Doll, Lions			536	25.5
1950	V. T. Smith. Rams			742	33.7
1750	Lynn Chandnois, Steelers			390	32.5
1952	Lynn Chandnois, Steelers			599	35.2
1752	Joe Arenas, 49ers			551	34.4
1954	Billy Reynolds, Browns			413	29.5
1955	Al Carmichael, Packers			418	29.9
1755	Tom Wilson, Rams			477	31.8
1957	Jon Arnett, Rams			504	28.0
1958	Ollie Matson, Cardinals			497	35.5
1959	Abe Woodson, 49ers			382	29.4
1960	Tom Moore, Packers			397	33.1
1700	•				•
	FIELD		-		•
1933	Jack Manders, Bears	1946	Ted Fritsch, Pa		
	Glenn Presnell, Portsmouth 6	1947	Pat Harder, Ca		
1934	Jack Manders, Bears	1948	Cliff Patton, E		
1935	Armand Niccolai, Steelers 6 Bill Smith, Cardinals 6	1949	Cliff Patton, E Bob Waterfield		
1936	Jack Manders, Bears	1950	Lou Groza, Bro		
1730	Armand Niccolai, Steelers 7	1951	Bob Waterfield		
1937	Jack Manders, Bears 8	1952	Lou Groza, Bro		
1938	Ward Cuff, Giants 5	1953	Lou Groza, Bro		
	Ralph Kercheval, Brooklyn 5	1954	Lou Groza, Bro		
1939	Ward Cuff, Giants 7	1955	Fred Cone, Pa	ckars	16
1940	Clark Hinkle, Packers 9	1755	Sam Baker, Re		
1941	Clark Hinkle, Packers 6	1957	Lou Groza, Bro		
1942	Bill Daddio, Cardinals 5	1958	Paige Cothren		
1943	Don Hutson, Packers 3	.,,,,	Tom Miner, St		
1944	Ken Strong, Giants 6	1959	Pat Summerall		
1945	Joe Aguirre, Redskins 7	1960	Tommy Davis,	49ers	19
* Leag	ue Record				

Championship Playoffs

1933—BEARS 23—Giants 21	1946—BEARS 24—Giants 14
1934—GIANTS 30—Bears 13	1947CARDS 28Eagles 21
1935—LIONS 26—Giants 7	1948—EAGLES 7—Cards 0
1936—PACKERS 21—Boston	1949-EAGLES 14-L. A. Rams 0
Redskins 6	1950—BROWNS 30—Rams 28
1937—WASH. REDSKINS 28—	1951—RAMS 24—Browns 17
Bears 21	1952—LIONS 17—Browns 7
1938-GIANTS 23-Packers 17	1953—LIONS 17—Browns 16
1939—PACKERS 27—Giants 0	1954—BROWNS 56—Lions 10
1940—BEARS 73—Redskins 0	1955BROWNS 38Rams 14
1941—BEARS 37—Giants 9	1956—GIANTS 47—Bears 7
1942—REDSKINS 14—Bears 6	1957—LIONS 59—Browns 14
1943—BEARS 41—Redskins 21	*1958—COLTS 23—Giants 17
1944—PACKERS 14—Giants 7	1959—COLTS 31—Giants 16
1945—CLEVELAND RAMS 15—	1960-EAGLES 17-Packers 13
Redskins 14	 * Sudden Death Playoff

Pro Bowl Game Results

1951—AMERICAN 28. National 27	1957—WESTERN 19, Eastern 10
1952-NATIONAL 39, American 13	1958—WESTERN 26, Eastern 7
1053-NATIONAL 27, American 7	1959-EASTERN 28, Western 21
1954—EASTERN 20, Western 9	1960—WESTERN 38, Eastern 21
1955-WESTERN 26, Eastern 19	1961—WESTERN 35, Eastern 31
10EA EASTERN 31 Western 30	

All-Star Game Results

```
1948-CH, CARDS 28-All-Stars 0
1934-CHICAGO BEARS 0-
                                  1949—PHILADELPHIA 38—
      All-Stars 0
                                        All-Stars 0
1935—CHICAGO BEARS 5-
                                  1950-ALL-STARS 17-
      All-Stars 0
                                        Philadelphia 7
1936-DETROIT 7-All-Stars 7
                                  1951—CLEVELAND 33—All-Stars 0
1937-ALL-STARS 6-Green Bay 0
                                  1952—LOS ANGELES 10—
1938-ALL-STARS 28-
      Washington 16
                                        All-Stars 7
                                  1953-DETROIT 24-All-Stars 10
1939-N. Y. GIANTS 9-All-Stars 0
                                  1954-DETROIT 31-All-Stars 6
1940-GREEN BAY 45-All-Stars 28
1941-CHI, BEARS 37-All-Stars 13
                                  1955-ALL-STARS 30--
                                        Cleveland 27
1942-CHI. BEARS 21-All-Stars 0
                                  1956—CLEVELAND 26—All-Stars 0
1943-ALL-STARS 27-
                                  1957-GIANTS 22-All-Stars 12
     Washington 7
                                  1958-ALL-STARS 35-Lions 19
1944—CHICAGO BEARS 24—
                                  1959-COLTS 29-All-Stars 0
     All-Stars 21
                                  1960-COLTS 33-All-Stars 7
1945—GREEN BAY 19-All-Stars 7
                                  1961-PHILADELPHIA 28-
1946-ALL-STARS 16-
                                      All-Stars 14
     Los Angeles 0
1947—ALL-STARS 16—Chi. Bears 0
               Pros have won 18. All-Stars 8. Two Ties
```

Runner-Up Bowl

1961-Lions 17, Browns 16.

COWBOYS HONOR ROLL

The following list includes every football player who saw action for the Cowboys in a 1960 regular-season game and gives his position and college:

Babb, Gene, FB, Austin College Bercich, Bob, DHB, Michigan State Bielski, Dick, OE, Maryland Bishop, Don, DHB, City College of LA Borden, Nate, DE, Indiana Braatz, Tom, LB, Marquette Bradfute, Byron, OT, Miss, Southern Butler, Bill, DS, Chattanooga Clarke, Frank, OE, Colorado Cone, Fred, FG-PAT, Clemson Connelly, Mike, C. Utah State Cronin, Gene, DE, COP Dickson, Paul, OT, Baylor Doelling, Fred, DHB, Penn Doran, Jim, OE, Iowa State Dowdle, Mike, FB, Texas Dugan, Fred, OE, Dayton Dupre, L. G., OHB, Baylor Falls, Mike, OG, Minnesota Fisher, Ray, OT, E. Illinois Franckhauser, Tom, DHB, Purdue Fry. Bob, OT, Kentucky

Gonzaga, John, DE, no college Guy, Buzz, OG, Duke Hansen, Wayne, LB, Texas Western Healy, Don. DT, Maryland Heinrich, Don, QB, Washington Herchman, Bill, DT, Texas Tech Houser, John, C, Redland Howton, Billy, OE, Rice Husmann, Ed. DT. Nebraska Kowalczyk, Walt, FB, Michigan State LeBaron, Eddie, QB, COP Lewis, Woodley, OE, Oregon Mathews, Ray, OE, Clemson McIlhenny, Don, OHB, SMU Meredith, Don, QB, SMU Mooty, Jim, DHB, Arkansas Patera, Jack, LB, Oregon Putnam, Duane, OG, COP Sherer, Dave, Punt, SMU Tubbs, Jerry, LB, Oklahoma Wisener, Gary, DHB, Baylor

Honor Roll by Colleges

The following is the list of colleges the Cowboys of 1960 attended and the number of players from each college:

Arkansas	Michigan State1
Austin College	Minnesota
Baylor 3	Mississippi Southern
Chattanooga	
City College of Los Angeles I	Oklahoma 1
Clemson	Oregon 2
College of the Pacific3	Pennsylvania
Colorado	Purdue
Dayton 1	Redlands1
Duke I	Rice
Eastern Illinois 1	SMU 3
Indiana	Texas 1
Iowa State I	Texas Tech 1
Kentucky 1	Texas Western1
Marquette1	Utah Statei
Maryland 2	

1960 NFL Statistical Leaders

D	11	C	н	r	N	G

Player, Team —	Att.	Yds.	Avq.
Brown, Cleveland	215	1,257	5.8
Taylor, Green Bay	230	101,1	4.8
Crow, St. Louis	183	1,071	5.9
Pietrosante, Detroit	161	872	5.4
Smith, San Francisco	174	780	4.5
Tracy, Pittsburgh	192	680	3.5
Hornung, Green Bay	160	671	4.2
Johnson, Pittsburgh	118	621	5.3
Triplett, New York	124	573	4.6
Casares, Chicago	160	566	3.5
Longest run-87 yards, John Henry Johnson,	Pittsburgh	vs. Ph	iladelphia,

Best game-203 yards, 24 attempts, John Crow, St. Louis vs. Pittsburgh. Dec. 18.

PASSING

Player, Team-	Att.	Comp.	Yds.	Pct.	TD	Int.
Plum, Cleveland	. 250	151	2,297	60.4	21	5
Van Brocklin, Philadelphia	284	153	2,471	53.9	24	17
Unitas, Baltimore	. 378	190	3,099	50.3	25	24
Wade, Los Angeles		106	1,294	58.2	12	11
Layne, Pittsburgh		103	1,814	49.3	13	17
Starr, Green Bay		98	1,358	57.0	4	8
Guglielmi, Washington		125	1,547	56.1	9	19
LeBaron, Dallas		111	1,736	49.3	12	25
Brodie, San Francisco	207	103	1,111	49.8	6	9
Roach, St. Louis		87	1,423	46.3	17	19
Shaw, New York		76	1,263	49.0	11	13

Longest completion-91 yards, Ed Brown, Chicago, vs. San Francisco, Oct. 16; and Bart Starr, Green Bay, vs. Los Angeles, Dec. 17.

Best game-Johnny Unitas, Baltimore, vs. Detroit, Dec. 4, 40 attempts, 22 completions, 357 yards, 2 touchdowns.

RECEIVING

Player, Team —	No.	Yds.	Long G	in. TD
Berry, Baltimore	74	1,298	3 70	0 1
Randle, St. Louis		893	57	15
Phillips, Los Angeles	52	883	3 61	8
Gibbons, Detroit	52	61	1 65	2
Retzlaff, Philadelphia	46	826	5 57	5
Moore, Baltimore	45	936	80	9
Mitchell, Cleveland	45	612	2 69	6
Dewveall, Chicago	43	804	1 91	5
Cogdill, Detroit	43	642	2 63	1
Rote, New York	42	750	71	10
Langest completion-91 var	ds Willard	Dewveall.	Chicago, vs.	San Fran-

cisco, Oct. 16; and Boyd Dowler, Green Bay, vs. Los Angeles, Dec. 17. Best game—Raymond Berry, Baltimore, vs. Detroit, Oct. 23, 11 receptions, 186 yards, I touchdown.

SCORING						
Player, Team —	TD	PAT	FG	Pts.		
Hornung, Green Bay	15	41-41	15-28	176		
Walston, Philadelphia	4	39-40	14-20	105		
Randle, St. Louis		0	0	90		
Baker, Cleveland	0	44-46	12-20	80		
Davis, San Francisco	0	21-21	19-32	78		
McDonald, Philadelphia	13	0	0	78		
Moore, Baltimore		0	0	78		
Best game-Lenny Moore, Baltimore,	vs.	Los Angeles,	Oct. 16, 24	points.		

PUNING					
Player, Team —	No.	Long	Avg.		
Norton, St. Louis	39	62	45.6		
Green, Pittsburgh	64	75	44.2		
Davis, San Francisco		74	44.1		
Lary, Detroit		63	43.8		
Van Brocklin, Philadelphia		70	43.1		
Shofner, Los Angeles		63	42.6		
Sherer, Dallas		67	42.5		

Longest punt-75 yards, Robert Green, Pittsburgh, vs. Cleveland, Nov. 20.

PUNT RETURNS	PUNT	RET	URNS
--------------	------	-----	------

Player, Team —	No.	Yds.	Avg.
Woodson, San Francisco	. 13	174	13.4
Butler, Dallas		131	10.1
Carpenter, Pittsburgh		120	9.23
Stits, New York		166	9.22
Barr. Detroit		104	7.4
Longest return-48 yards Abe Woodson Si	an Francisc	o. vs. Detroit.	Nov. 6.

KICKOFF RETURNS

Player, Team —	No.	Yds.	Avg.
Moore, Green Bay	12	397	33.1
Lyles, San Francisco		526	30.9
Woodson, San Francisco		498	29.3
Sample, Baltimore		519	28.8
West, St. Louis	13	370	28.5
Longest return-94 yards, John Sample,	Baltimore, v	s. Chicago,	Oct. 2.

INTERCEPTIONS

Player, Team —	No.	Yds.	Long
Baker, San Francisco	. 10	96	28
Norton, St. Louis		96	26
Burroughs, Philadelphia		124	46
Franklin, Cleveland		131	37
Shofner, Cleveland		75	23
Longest return-92 yards, Ernie Parrish, Clevel		. Chicago, Dec	. 11.

THEY COVER THE COWBOYS

DALLAS MORNING NEWS

Bill Rives Charles Burton Sam Blair	Football Writer
DALLAS TIMES HER	RALD
Blackie Sherrod	Sports Editor
Bud Shrake	Football Writer
FORT WORTH STAR-TE	LEGRAM
Flem Hall	Sports Editor
Paul Brookshire	
FORT WORTH PRE	SS
Dan Jenkins	Sports Editor
Charlie Modesette	
ASSOCIATED PRESS (Dal	las Office)
Harold Ratliff	Sports Editor
UNITED PRESS INTERNATIONA	L (Dallas Office)
Ed Fite	Sports Editor
	•
RADIO AND TELEVI	SION
Ray Carnay	KBOX
Joe Long	
Bill Mercer and Ed Barker	
Frank Glieber	
Bill Burkett	
Tom Mullarkey Frank Filesi, Bob Walker and Pierce Allman	
Wes Wise	
Eddie Hill	

THE COWBOYS ON TELEVISION

Two former collegiate and National Football League greats will bring the Cowboys games to a four-state 25-station network. Tom Harmon will handle the play-by-play and Davey O'Brien will provide sidelight commentary. The Dallas Cowboys TV Network originates over KRLD-TV, Channel 4, in Dallas. The complete network:

KRLD-TV — Dallas KGGM-TV — Albuquerque, N.M.

KFDA-TV — Amarillo KTBC-TV — Austin

KFDM-TV — Beaumont

KEDY-TV - Big Spring

KBTX-TV — Bryan

KVER-TV — Clovis, N. M.

KZTV — Corpus Christi KROD-TV — El Paso

KGBT-TV — Harlingen

KHOU-TV — Houston KGNS-TV — Laredo KDUB-TV — Lubbock

KTRE-TV -- Lufkin

KOSA-TV -- Odessa

KOOL-TV — Phoenix, Ariz. KSWS-TV — Roswell, N. M.

KCTV - San Angelo

KENS-TV - San Antonio

KSLA-TV — Shreveport, La. KPAR-TV — Sweetwater

KPAR-TV — Sweetwater KOLD-TV — Tucson, Ariz.

KWTX-TV - Waco

KSYD-TV - Wichita Falls

THE COWBOYS ON RADIO

Frank Glieber and Don Buehler team up to provide play-by-play and color on all Dallas Cowboys games. The originating station is KBOX in Dallas. Here's the lineup for the Dallas Cowboys.

KBOX — Dallas

KWKC — Abilene

KTFS — Texarkana KMHT — Marshall

KAND — Corsicana

KRIC — Beaumont

KOGT — Orange KOCA — Kilgore KSTB — Breckenridge KJIM — Fort Worth

KLUE — Longview

KDWT - Stamford

KVET - Austin

KTBB — Tyler

KTXO - Sherman

COWBOYS SPONSORS

Telecasts of Cowboys games are sponsored by the Falstaff Brewing Corp., Ford Motor Co. and Phillip Morris, makers of Marlboro cigarets. Radio broadcasts are sponsored by the Falstaff Brewing Corp.

THE LAST TIME

Punt Returned for TD

By Cowboys-never.

By Opponents-never.

Kickoff Returned for TD

By Cowboys-never.

By Opponents-Bobby Mitchell, Cleveland, 90 yards, Oct. 16, 1960.

Intercepted Pass Returned for TD

By Cowboys-never.

By Opponents-Larry Stephens, Cleveland, 34 yards, Oct. 16, 1960.

Punt Blocked

By Cowboys-never.

By Opponents-Green Bay, Nov. 13, 1960 (Dave Sherer, punter).

Shutout Scored

By Cowboys-never.

By Opponents—never.

PAT Unsuccessful

By Cowboys-Fred Cone vs. Philadelphia, Sept. 30, 1960 (two misses).

By Opponents-Sam Baker, Cleveland, Oct. 16, 1960.

COWBOYS FAN CLUBS

Dallas fans of the Cowboys have organized two clubs, one for youngsters through high-school age and one for adults. The kids' Cowboys Club has free membership and entitles youngsters to newsletters, free admission to certain practice sessions and other activities. The adult Cowboys Club memberships are \$2 per family. Its features include a Stadium Club where members can relax with snacks and refreshments before and after games, inseason luncheons, admission to certain practice sessions and trips to out-oftown games.

TICKET INFORMATION

Season tickets to the Cowboys' seven home National Football League games sell for \$32.20. All season tickets are reserved and when someone purchases a season ticket, he has the right to claim the same seat in future seasons. He also retains an option on that seat for the Salesmanship Club's pre-season game and championship playoffs. Single-game reserved seat tickets sell for \$4.60, general admission tickets for \$2.75 and student tickets for \$1.00.

The Cowboys' Free Football for Kids Program allows up to five children 14 years of age or younger to accompany each adult who buys a \$2.75 general admission ticket.

HALFTIME SHOWS

This is the schedule for halftime activities at the Cowboys' 1961 home games:

Steelers Game—Sept. 17

Music Day with the Cowboys will feature four outstanding high school bands from the Dallas-Fort Worth area — Brewer of Fort Worth, Irving, Mexia and Plano. Each band will give a four-minute demonstration of precision drilling and at the finish the bands will serenade in mass formation.

Vikings Game—Sept. 24

The Cowboys offer a salute to the Rose Capital of the World—Tyler, Texas. Taking part in the activities will be the Tyler Junior College band, the Apache Belles drill team from Tyler Junior College, the 1961 Rose Queen's Court and the Tyler Clown Club. The latter is a group of Tyler men whose routines are similar to those of circus clowns.

Giants Game—Oct. 15

Circus Day with the Cowboys will include acts by professional circus performers with the Gil Gray International Circus and by amateurs from Dallas. This will include floats, elephants, horses and ponies. Also on hand will be the 30-member Oglewanagi Indian Dancers, the state champion Indian dance group from Mexia, Texas

Eagles Game—Oct. 22

Appearing for the second straight year with the Cowboys will be the Galveston Ball High School band and Tornettes, a 100-member drill team. This group will also appear at the 1962 Sugar Bowl game in New Orleans for the second time.

Cardinals Game-Nov. 5

A Salute to the Armed Forces is the theme of this show. High school and college bands and military drill teams will perform precision drills and feature military music.


Redskins Game-Nov. 19

The area finals of the Pass, Punt and Kick contest will be staged on the Cotton Bowl turf. The Dallas winners' distances will be measured against other area winners to determine national champions. The Arlington State College and Arlington High School bands will also perform.

Browns Game—Dec. 3

The Kermit and Odessa High School bands, two of the nation's outstanding aggregations, will present a Salute to High School Bands Across the Country. These two West Texas bands are recognized throughout the U.S. The Kermit band has been invited to participate in the Macy's Thanksgiving Day Parade this year.

Jim Skinner of Dallas is director of halftime activities at all Cowboys home games.



COWBOYS PRE-SEASON

The Dallas Cowboys ushered in their second season in the National Football League by training at St. Olaf College in Northfield, Minn., and also ushered the Minnesota Vikings into existence by playing them in the Vikings' first game in history.

Results of the Cowboys' pre-season games in 1961:

COWBOYS 38, VIKINGS 13

At Sioux Falls, S.D. — Don Meredith and Eddie LeBaron riddled Vikings defense for 241 yards and three touchdowns passing. L.G. Dupre gained 48 yards on eight carries. Frank Clarke caught four passes for 54 yards and two touchdowns.

PACKERS 30, COWBOYS 7

At Dallas — Jim Taylor rushed for 112 yards, Bart Starr completed 14 of 24 passes for 188 yards and one touchdown as the Western Conference champions won easily in the Cowboys first Cotton Bowl appearance of the year. The Cowboys touchdown came on an 80-yard pass from Eddie LeBaron to Frank Clarke. Clarke caught six for 140 yards.

GIANTS 28, COWBOYS 10

At Albuquerque, New Mexico — Eddie LeBaron quarterbacked the Cowboys the entire game as Don Meredith sat out with a sore arm. LeBaron hit 13 of 27 for 171 yards, but Giants held Cowboys to 134 yards rushing. Rookie Bob Gaiters rushed seven times for 32 yards and caught three passes for 41 to pace Giants attack.

COWBOYS 35, COLTS 24

At Norman, Okla. — Don Meredith and Amos Marsh starred in big stunner of pre-season schedule. Meredith hit 15 of 26 for 224 yards and four touchdowns. Marsh gained 41 yards on six carries, caught four passes for 93 yards. Cowboys intercepted four Johnny Unitas passes, two by Tom Franckhauser.

49ERS 24, COWBOYS 10

At Sacramento, Calif., — The Cowboys looked down the barrel of the 49ers' shotgun offense without the services of three defensive starters. The 49ers took the advantage in the second period after intercepting a pass when the Cowboys drove inside their 10-yard line. The Cowboys suited out only four defensive backs as Tom Franckhauser and Jimmy Harris were injured. Linebacker Jerry Tubbs also missed the game.

PRE-SEASON STATISTICAL LEADERS

R	Receiving							
Player	TC	NG	Avg.	Playe	r—	No.	Yds.	Avg. Gn.
L. G. Dupre	37	156	4.2	Frank C	larke .	14	307	21.9
Don Perkins		146	4.1	Bill Hov	wton .	.13	182	14.0
Amos Marsh	23	126	5.4	Amos M	larsh .	9	125	13.8
1				Dick Bie	iski	6	91	15.1
			Pas	sing				
Diegon		A	C	. Det	Int	Yds.	Δva	Gn. TD

Player—	Att.	Comp.	Pct.	Int.	Yds.	Avg. Gn.	TD
Don Meredith	. 81	44	54.4	3	614	13.9	6
Eddie LeBaron							

1960 All-League Teams

OFFENSE

Ends—Raymond Berry, Colts (AP, UPI, NEA); Sonny Randle, Cardinals (AP, UPI); Tommy McDonald, Eagles (NEA).

Tackles—Jim Parker, Colts (AP, UPI, NEA); Forrest Gregg, Packers (AP); Roosevelt Brown, Giants (UPI); Bob St. Clair, 49ers (NEA).

Guards—Jim Ray Smith, Browns (AP, UPI, NEA); Jerry Kramer, Packers (AP); Stan Jones, Bears (UPI); Jack Stroud, Giants (NEA).

Center-Jim Ringo, Packers (AP, UPI, NEA).

Quarterback-Norm Van Brocklin, Eagles (AP, UPI, NEA).

Halfbacks—Lenny Moore, Colts (AP, UPI, NEA); Paul Hornung, Packers (AP, UPI, NEA); John Crow, Cardinals (NEA).

Fallback-Jim Brown, Browns (AP, UPI, NEA).

DEFENSE

Ends—Gino Marchetti, Colts (AP, UPI, NEA); Andy Robustelli, Giants (AP); Doug Atkins, Bears (UPI, NEA).

Tackles—Gene Lipscomb, Colts (NEA); Henry Jordan, Packers (AP, UPI); Alex Karras, Lions (AP, UPI); Bob Toneff, Redskins (NEA).

Linebackers—Bill George, Bears (AP, UPI, NEA); Chuck Bednarik, Eagles (AP, UPI); Bill Forester, Packers (AP, UPI); Joe Schmidt, Lions (NEA); Sam Huff, Giants (NEA).

Halfbacks-Tom Brookshier, Eagles (AP, UPI, NEA); Dick Lane, Lions (UPI, NEA); Abe Woodson, 49ers (AP).

Safetymen-Jerry Norton, Cardinals (AP, UPI, NEA); Jim Patton, Giants (AP, UPI, NEA).

COWBOYS' HONORS

Dallas Cowboys selected to play in the College All-Star game:

1960—Quarterback Don Meredith, SMU; Halfback Don Perkins, New Mexico State.

1961—Offensive End Glynn Gregory, SMU; Defensive End Robert Lilly (TCU).

Selected to play in the Pro Bowl game: 1961—Offensive End Jim Doran.

1960 N.F.L. Standings

EASTERN CONFEDENCE

EASIERN CONFERENCE				WESTERN CONFERENCE						
	Team-	w	L	T	Pct.	Team-	w	L	T	Pct.
	Philadelphia	10	2	0	.833	Green Bay	8	4	0	.667
	Cleveland	8	3	1	.727	Detroit	. 7	5	0	.583
	New York	. 6	4	2	.583	San Francisco	. 7	5	0	.583
	St. Louis	6	5	i	.545	Baltimore	6	6	0	.500
	Pittsburgh	. 5	6	1	.455	Chicago	. 5	6	i	.455
	Washington	1	0	2	125	Los Angeles	4	7	1	.364

COMPOSITE STANDINGS

Dallas 0 11 1 .042


Team—	w.	L.	T.	Pts.	Op.	Pct.
Philadelphia	10	2	0	321	246	.833
Cleveland	. 8	3	1	362	217	.727
Green Bay	. 8	4	0	332	209	.667
New York	6	4	2	271	261	.583
Detroit	. 7	5	0	239	212	.583
San Francisco	7	5	0	208	205	.583
St. Louis	. 6	5	1	288	230	.545
Baltimore	. 6	6	0	288	234	.500
Pittsburgh	. 5	6	1	240	275	.455
Chicago	. 5	6	1	194	299	.455
Los Angeles	4	7	1	265	297	.364
Washington	. 1	9	2	178	309	.125
Dallas	0	11	1	177	369	.042

1961 N.F.L. WEEKLY SCHEDULE

(All starting times local times, Standard or Daylight)

SUN., SEPT. 17	Green Bay at Baltimore 2:0
Pittsburgh at Dallas 1:35	Minnesota at Los Angeles 1:3
Cleveland at Philadelphia	Pittsburgh at Cleveland 2:0 Washington at New York 2:0
Chicago at Minnesota1:35	Washington at New York 2:0:
Detroit vs. Green Bay at Milwaukee 1:06	SUN., NOV. 12
Los Angeles at Baltimore 2:05 St. Louis at New York 2:05	Dallas at Pittsburgh 2:0 Philadelphia at New York 2:0
St. Louis at New York2:05	Philadelphia at New York 2:0
Washington at San Francisco: 1:36	Baltimore at Minnesota 1:3
SAT. NIGHT, SEPT. 23	Cleveland at Washington 2:0
Chicago at Los Angeles 8:15	Detroit at St. Louis 1:0
SUN., SEPT. 24	Detroit at St. Louis 1:01 Green Bay at Chicago 1:01 San Francisco at Los Angeles 1:31
Minnesota at Dallas 1:35	San Francisco at Los Angeles 1:3:
Washington at Philadelphia 1:35	SUN., NOV. 19
Washington at Philadelphia 1:35 Detroit at Baltimore 2:05	Washington at Dallas 1:3 Philadelphia at Cleveland 2:0
New York at Pittsburgh (Pitt Stdm.) 2:05	Philadelphia at Cleveland 2:0
St. Louis at Cleveland 2:05	Chicago at San Francisco
St. Louis at Cleveland 2:05 San Francisco at Green Bay 1:06	Detroif at Minnesota
SUN., OCT. 1	Los Angeles at Green Bay 1:00
Dollar at Claveland 2:05	Pittsburgh at New York 2:0 St. Louis at Baltimore 2:0
Dallas at Cleveland 2:05 St. Louis at Philadelphia 1:35	St. Louis at Daitimore
Chicago at Green Bay 1:06	THURS., NOV. 23 (Thanksgiving
Minnesota at Raltimore 2:05	Day)
Minnesota at Baltimore 2:05 New York at Washington 2:05	Green Bay at Detroit 12:06
Pittsburgh at Los Angeles	SUN., NOV 26
San Francisco at Detroit	Dallas at Philadelphia 1:0
SUN., OCT. 8	Baltimore at Washington 2:01
Dallas et Minnesoia 1:35	Los Angeles at Chicago
Dallas at Minnesota 1:35 Pittsburgh at Philadelphia 1:35	Minnesota at San Francisco
Baltimore at Green Bay	New York at Cleveland 2:01
Chicago at Detroit1:36	St. Louis at Pittsburgh 2:0!
Los Angeles at San Francisco	SUN., DEC. 3
New York at St. Louis1:05	Cleveland at Dallas 1:3 Philadelphia at Pittsburgh 2:0
Washington at Cleveland2:05	Philadelphia at Pittsburgh
SUN., OCT. 15	Detroit at Chicago 1:0 Los Angeles at Minnesota 1:3
New York at Dallas 1:35 Philadelphia at St. Louis 1:05	Los Angeles at Minnesota 1:3!
Philadelphia at St. Louis	New York vs. Green Bay at Miwkee, 1:04
Pultimore of Chicago I'll's	San Francisco at Baltimore 2:09 Washington at St. Louis 1:09
Green Bay at Cleveland 2:05	
Loc Angeles at Detroit	SAT., DEC. 9
San Francisco at Minnesota	Baltimore at Los Angeles
Washington at Pittsburgh 2:05	SUN., DEC. 10
SUN., OCT. 22	Dallas at St. Louis 1:01
Philadelphia at Dallas 1:35	Dallas at St. Louis 1:0! New York at Philadelphia 1:0!
Baltimore at Detroit 1:36	Cleveland at Chicago 1:0
Baltimore at Detroit 1:36 Cleveland at Pittsburgh 2:05	Green Bay at San Francisco
Green Bay at Minnesota 1:35 Los Angeles at New York 2:05 St. Louis at Washington 2:05	Minnesota at Detroit 1:30 Pittsburgh at Washington 2:01
Los Angeles at New York2:05	Pittsburgh at Washington
St. Louis at Washington2:05	SAT., DEC. 16
San Francisco at Chicago	Baltimore at San Francisco
SUN., OCT. 29	
Dallas at New York 2:05 Philadelphia at Washington 2:05	SUN., DEC. 17
Philadelphia at Washington 2:05	Dallas at Washington 2:0
Chicago at Baltimore2:05	Dallas at Washington 2:09 Philadelphia at Detroit 1:33 Cleveland at New York 2:09 Green Bay at Los Angeles 1:33
Cleveland at St. Louis1:05	Green Ray at los Angeles 1-31
Detroit at Los Angeles	Minnerote at Chicago
Minnesota vs Green Bay at Miwkee. 1:06	Minnesota at Chicago 1:01 Pittsburgh at St. Louis 1:01
San Francisco at Pittsburgh2:05	
SUN., NOV. 5	SUN., DEC. 31
St. Louis at Dallas 1:35	WORLD CHAMPIONSHIP GAME
Chicago at Philadelphia1:35	Eastern Conference Champion at
Detroit at San Francisco1:36	Western Conference Champion.

THE COWBOY



The Dallas Cowboys' 1961 game programs feature the cattlemen and cowboys who contributed to the colorful history of the Southwest area which the Cowboys represent in the National Football League.

The cover of each program through the '61 season will be a portrait of a famous Texas cattleman or cowboy—such men as Charles Goodnight, the Pitchfork Kid, Scandalous John Selman, Texas Ranger Capt. Tom Hickman. Inside the program, a page will be devoted to a biography of the individual with some earthy anecdotes about his life and adventures.

Two leaders in their respective fields, Texas Historian Frank X. Tolbert and Sports Cartoonist Bill McClanahan, combine their talents to bring this

touch of Texas history to Cowboys fans.

Tolbert is the author of several books of fact and fiction on the days of the old West. His down-to-earth column, "Tolbert's Texas," is a favorite of readers of the Dallas Morning News. He is also the author of the slory "Melody Jones," which was made into a very successful motion picture several years ago.

McClanahan's sports cartoons appear regularly in the Dallas News and his work has adorned athletic publications across the country for many

years.

The Cowboys are making these eight program-cover drawings (the seven league games and the pre-season Salesmanship Club game) available at the end of the season for \$1.00 a set. The printing will be removed to make them suitable for framing, since they carry historical significance for the people of Texas.

COWBOYS II



by John Chase - New Orlean States-Item